Gentle touch of care to your health...



ANNUAL REPORT 2010 Contents

Vision & Mission Finantal Highlights 33 Statement of Economic Value Added Corporate Information 66 Board of Directors 77 Directors' Profiles 68 Chairman's Review 69 Risk Management 111 Corporate Governance 12 Ethics Committee 78 Remuneration Committee Report 78 Annual Report of the Board of Directors 81 Statement of Directors Responsibilities Audit Committee Report 11 Independent Auditors Report 22 Balance Sheet 12 Balance Sheet 13 Statement 14 Statement of Changes in Equity 25 Cash Flow Statement 26 Notes to the Financial Statements 27 Shareholders Information 45 Six Year Summary 46 Form of Proxy Notice of Meeting 49			
Statement of Economic Value Added Corporate Information 66 Board of Directors 77 Directors' Profiles 68 Chairman's Review 69 Risk Management 61 Corporate Governance 61 Ethics Committee 61 Femuneration Committee Report 64 Annual Report of the Board of Directors 65 Statement of Directors Responsibilities 70 Audit Committee Report 71 Independent Auditors Report 72 Balance Sheet 73 Income Statement 74 Statement of Changes in Equity 75 Cash Flow Statement 75 Shareholders Information 75 Six Year Summary 75 Six Year Summary 76 Form of Proxy 75		Vision & Mission	02
Corporate Information Board of Directors O7 Directors' Profiles 08 Chairman's Review 09 Risk Management 11 Corporate Governance 12 Ethics Committee 15 Remuneration Committee Report 16 Annual Report of the Board of Directors 18 Statement of Directors Responsibilities 20 Audit Committee Report 21 Independent Auditors Report 22 Balance Sheet 23 Income Statement 24 Statement of Changes in Equity 25 Cash Flow Statement 26 Notes to the Financial Statements 27 Shareholders Information 45 Six Year Summary 46 Form of Proxy 47		Financial Highlights	03
Board of Directors Directors' Profiles Review Profiles Chairman's Review Profiles Chairman's Review Profiles Chairman's Review Profiles Chairman's Review Profiles Review Profiles Chairman's Review Profiles Profiles Profiles Review Profiles Profiles		Statement of Economic Value Added	04
Directors' Profiles Chairman's Review O9 Risk Management 11 Corporate Governance 12 Ethics Committee 15 Remuneration Committee Report 16 Annual Report of the Board of Directors 18 Statement of Directors Responsibilities 20 Audit Committee Report 21 Independent Auditors Report 22 Balance Sheet 23 Income Statement 24 Statement of Changes in Equity 25 Cash Flow Statement 26 Notes to the Financial Statements 27 Shareholders Information 45 Six Year Summary 46 Form of Proxy 47		Corporate Information	06
Chairman's Review Risk Management 11 Corporate Governance 12 Ethics Committee 15 Remuneration Committee Report 16 Annual Report of the Board of Directors 18 Statement of Directors Responsibilities 20 Audit Committee Report 21 Independent Auditors Report 22 Balance Sheet 23 Income Statement 24 Statement of Changes in Equity 25 Cash Flow Statement 26 Notes to the Financial Statements 27 Shareholders Information 45 Six Year Summary 46 Form of Proxy 47		Board of Directors	07
Risk Management Corporate Governance 12 Ethics Committee 15 Remuneration Committee Report Annual Report of the Board of Directors 18 Statement of Directors Responsibilities 20 Audit Committee Report 11 Independent Auditors Report 22 Balance Sheet 23 Income Statement 24 Statement of Changes in Equity 25 Cash Flow Statement 26 Notes to the Financial Statements 27 Shareholders Information 45 Six Year Summary 46 Form of Proxy 47		Directors' Profiles	08
Corporate Governance Ethics Committee Ethics Committee 15 Remuneration Committee Report 16 Annual Report of the Board of Directors 18 Statement of Directors Responsibilities 20 Audit Committee Report 21 Independent Auditors Report 22 Balance Sheet 23 Income Statement 24 Statement of Changes in Equity 25 Cash Flow Statement 26 Notes to the Financial Statements 27 Shareholders Information 45 Six Year Summary 46 Form of Proxy 47		Chairman's Review	09
Ethics Committee 15 Remuneration Committee Report 16 Annual Report of the Board of Directors 18 Statement of Directors Responsibilities 20 Audit Committee Report 21 Independent Auditors Report 22 Balance Sheet 23 Income Statement 24 Statement of Changes in Equity 25 Cash Flow Statement 26 Notes to the Financial Statements 27 Shareholders Information 45 Six Year Summary 46 Form of Proxy 47		Risk Management	11
Remuneration Committee Report Annual Report of the Board of Directors 18 Statement of Directors Responsibilities 20 Audit Committee Report 21 Independent Auditors Report 22 Balance Sheet 23 Income Statement 24 Statement of Changes in Equity 25 Cash Flow Statement 26 Notes to the Financial Statements 27 Shareholders Information 45 Six Year Summary 46 Form of Proxy 47		Corporate Governance	12
Annual Report of the Board of Directors Statement of Directors Responsibilities 20 Audit Committee Report Independent Auditors Report 21 Independent Auditors Report 22 Balance Sheet 23 Income Statement 24 Statement of Changes in Equity 25 Cash Flow Statement 26 Notes to the Financial Statements 27 Shareholders Information 45 Six Year Summary 46 Form of Proxy 47		Ethics Committee	15
Statement of Directors Responsibilities Audit Committee Report Independent Auditors Report 22 Balance Sheet 23 Income Statement 24 Statement of Changes in Equity 25 Cash Flow Statement 26 Notes to the Financial Statements 27 Shareholders Information 45 Six Year Summary 46 Form of Proxy 47		Remuneration Committee Report	16
Statement of Directors Responsibilities Audit Committee Report Independent Auditors Report 22 Balance Sheet 23 Income Statement 24 Statement of Changes in Equity 25 Cash Flow Statement 26 Notes to the Financial Statements 27 Shareholders Information 45 Six Year Summary 46 Form of Proxy 47			18
Audit Committee Report 21 Independent Auditors Report 22 Balance Sheet 23 Income Statement 24 Statement of Changes in Equity 25 Cash Flow Statement 26 Notes to the Financial Statements 27 Shareholders Information 45 Six Year Summary 46 Form of Proxy 47	100		20
Independent Auditors Report Balance Sheet Income Statement Statement of Changes in Equity Cash Flow Statement Notes to the Financial Statements Shareholders Information Six Year Summary 46 Form of Proxy 47			21
Balance Sheet 23 Income Statement 24 Statement of Changes in Equity 25 Cash Flow Statement 26 Notes to the Financial Statements 27 Shareholders Information 45 Six Year Summary 46 Form of Proxy 47			
Income Statement 24 Statement of Changes in Equity 25 Cash Flow Statement 26 Notes to the Financial Statements 27 Shareholders Information 45 Six Year Summary 46 Form of Proxy 47	Name of the last o		23
Statement of Changes in Equity 25 Cash Flow Statement 26 Notes to the Financial Statements 27 Shareholders Information 45 Six Year Summary 46 Form of Proxy 47			
Cash Flow Statement 26 Notes to the Financial Statements 27 Shareholders Information 45 Six Year Summary 46 Form of Proxy 47			
Notes to the Financial Statements 27 Shareholders Information 45 Six Year Summary 46 Form of Proxy 47			
Shareholders Information 45 Six Year Summary 46 Form of Proxy 47	A CHE TO A CHIEF THE PARTY OF T		
Six Year Summary 46 Form of Proxy 47			
Form of Proxy 47			
		110:100 of mooning	10
		13/4/	
		1.40	
		COLUMN TO SERVE AND ADDRESS OF THE PARTY OF	
		400	
	· ·		
	3	A STATE OF THE STA	
		10.00 SEC. 10.00	



FINANCIAL HIGHLIGHTS

Year Ended 31st March

Group

Operating Results

Revenue Profit before Interest and Tax Profit after Tax Gross Profit Attributable to Equity Holders of the Parent

Balance Sheet Highlights

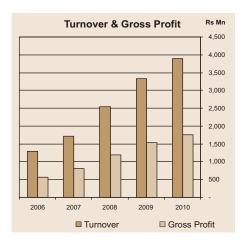
Total Assets Total Shareholders Funds Debt to Equity

4. 7

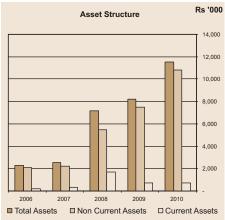
Shareholder Information Return on Total Equity Earnings per Share Net Assets per Share Price Earnings Ratio (PE) Market Price as at 31st March

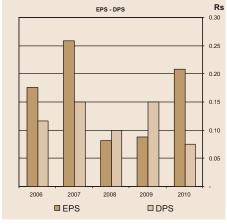
	2010	2009	% Change
Rs' 000	3,889,031	3,338,907	16%
Rs' 000	935,904	847,010	10%
Rs' 000	317,716	198,130	60%
Rs' 000	184,876	77,745	138%
Rs' 000	11,546,890	8,216,472	41%
Rs' 000	5,208,082	3,278,570	59%
%	105.9	132.6	-20%
% Rs Rs Times Rs	6% 0.21 5.86 49 10.25	6% 0.09 3.69 61 5.50	1% 133% 59% 86%

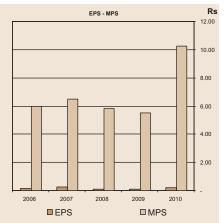
^{*} Note: Adverse variances are indicated within brackets



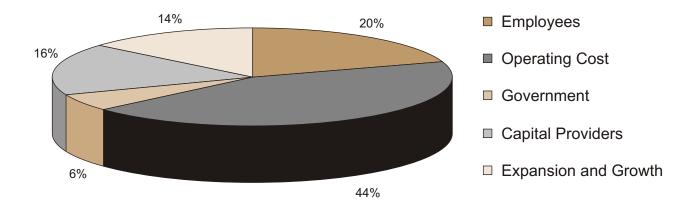








STATEMENT OFECONOMIC VALUE ADDED



The creation of wealth is the main purpose of existence of any commercial organisation. The value added statement highlights the wealth created by the activities of the company over the last two years and the distribution of this wealth created amongst its stakeholders.

Through its operation during the financial year 2009/10,the company created a total wealth of Rs.1.6 billion, which was a 11% increase over the previous year.

Direct Economic Value Generated

Turnover Finance Income Other Income

Economic Value Distributed Operating Cost

Employees

Employee wages & Benefits

Government

Taxes Paid


Capital Providers

To lenders as interest To Shareholders as dividend

Expansion and Growth

Depreciation Retained Earnings

2010 Rs. '000	% to total value added	2009 Rs. '000	% to total value added
1,519,882 1,764 74,461	95.2% 0.1% 4.7%	1,332,425 5,911 93,649	93.0% 0.4% 6.5%
1,596,107	100.0%	1,431,985	100.0%
703,517	44.1%	636,683	44.5%
317,595	19.9%	319,922	22.3%
87,978	5.5%	9,284	0.6%
196,217 66,695	12.3% 4.2%	228,775 133,389	16.0% 9.3%
106,335	6.7%	99,245	6.9%
117,770 1,596,107	7.4% 100%	4,687 1,431,985	0.3%



CORPORATE INFORMATION

NAME OF THE COMPANY

Asiri Hospitals PLC

REGISTERED OFFICE

#181, Kirula Road, Colombo 05, Sri Lanka.

HOSPITAL COMPLEX & ADMINISTRATIVE OFFICE

Asiri Surgical Hospital PLC, # 21, Kirimandala Mawatha, Colombo 05. Sri Lanka. T.P 4524400 Email: info@asiri.lk

COMPANY REGISTRATION NUMBER

PQ 204

Previous Number: N (PVS)6920

LEGAL FORM

A quoted public company incorporated in Sri Lanka on 29th September 1980, under the Companies Act No. 17 of 1982, with limited liability.

Re Registered on 30th September 2008 Under the Companies Act No 7 of 2007.

STOCK EXCHANGE LISTING

The Ordinary Shares of the Company have been listed with the Colombo Stock Exchange of Sri Lanka since June 1986.

SUBSIDIARY COMPANIES

Asiri Surgical Hospital PLC # 21 -25, Kirimandala Mawatha, Colombo 05, Sri Lanka.

Asiri Diagnostics Services (Pvt) Ltd # 21/1, Keppetipola Mawatha, Kandy, Sri Lanka.

Asiri Hospital Matara (Pvt) Ltd # 191, Anagarika Dharmapala Mawatha, Matara.

Matara Medi House (Pvt) Ltd #15, Dharmarathna Mawatha, Uyanwatta, Matara.

Asiri Central Hospitals PLC # 37, Horton Place, Colombo 7.

Central Hospital (Pvt) Ltd # 114, Norris Canal Road, Colombo 10.

DIRECTORS

Dr. D. S. Rajapaksa (Chairman)
Dr. S. Selliah (Deputy Chairman)
Mr. A. K. Pathirage (Managing Director)
Dr. K. M. P. Karunaratne (Chief Operating Officer)
Mrs. D. Wimalasundera (Director Administration)
Mrs. S. D. Nimalasuria (Director Finance)
Mr. P. P. Subasinghe
Mr. C. D. Weerasinghe

Mr. C. D. Weerasinghe Mr. G. L. H. Premaratne Mr. S. A. B. Rajapaksa Mr. T. M. Wijesinghe

AUDITORS

Messrs Amarasekera & Company (Chartered Accountants) # 12, Rotunda Gardens, Colombo 03.

SECRETARIES

Messrs Secretaries & Registrars (Pvt) Ltd, 1st Floor, KPMG Building # 32A, Sir Mohamed Macan Markar Mawatha, Colombo 03.

BOARD OF DIRECTORS



Dr. D. S. Rajapaksa Chairman



Dr. S. Selliah Deputy Chairman



Mr. A. K. Pathirage Managing Director



Dr. K. M. P. KarunaratneDirector (Medical) /
Chief Operating Officer



Mrs. D. Wimalasundera Director Administration



Mrs. S. D. Nimalasuria Director Finance



Mr. P. P. Subasinghe Director



Mr. C. D. Weerasinghe Director



Mr. G. L. H. Premaratne
Director



Mr. S. A. B. Rajapaksa Director



Mr. T. M. Wijesinghe Director

DIRECTORS' PROFILES

Dr. D. S. Rajapaksa MS, FRCOG (UK) Chairman

Dr. Rajapaksa, a Fellow of the Royal College of Obstetricians and Gynaecologists, is currently a consultant in private practice. He was one of the founder Directors of Asiri Surgical Hospital PLC and is also a member of the Asiri Central Hospitals Board.

Dr. Rajapakshe has over 16 years experience as a Company Director and is also the Chairman of DSI Samson Group of Companies. He serves on the Remuneration Committees of all three companies. He is also a member of Central Hospital (Pvt) Ltd

Dr. S. Selliah MBBS, M.Phi (Col)

Deputy Chairman

Dr.S.Selliah holds a MBBS Degree and a Masters Degree (M.Phil) Dr.S.Selliah is currently the Deputy Chairman of Asiri Surgical Hospital PLC, and Deputy Chairman of Asiri Hospitals PLC. He is also the Deputy Chairman of Lanka Walltiles PLC and Lanka Tiles PLC, a Director of Horana Plantation PLC, Director of Parquet (Ceylon) PLC and the Deputy Chairman of Central Hospital (Pvt) Ltd

He is also the Chairman of the Remuneration Committees of Lanka Walltiles PLC and Lanka Tiles PLC. He serves on the Remuneration Committees of Asiri Hospitals PLC, Asiri Surgical Hospital PLC and Asiri Central Hospital PLC.

He is a member of the Audit Committee of the following listed companies; Lanka Walltiles PLC, Lanka Tiles PLC, Asiri Hospitals PLC, Asiri Surgical Hospital PLC and Asiri Central Hospital PLC.

Mr. Ashok Pathirage

Managing Director

Mr. A.K. Pathirage was appointed to the Board as the Managing Director in July. Mr. Pathirage, is the Chairman of the Softlogic Group which is a leading diversified corporate entity in the country and is also the Chairman of Uniwalkers and its subsidiaries. He is also the Chairman/Managing Director of Asiri Surgical Hospital PLC, Asiri Central Hospitals PLC and Central Hospital (Pvt) Ltd. He is the Managing Director of Asiri Diagnostic Services (Pvt) Ltd and other subsidiaries of the Asiri Group.

Dr. Manjula Karunaratne

MBBS, M. Sc (Dublin), MSOrth Med. (UK)

Director (Medical) / Chief Operating Officer

Appointed to the Board in June 2006, he has previously held the post of Medical Director of Asiri Hospitals PLC. An Orthopaedic Physician, he holds a Masters Degree in Sports Medicine from Trinity College, University of Dublin, and is a prize winner in Orthopaedic Medicine from the UK. He also serves on the Boards of Asiri Surgical Hospital PLC, Asiri Central Hospitals PLC, Asiri Diagnostic Services (Pvt) Ltd and Central Hospital (Pvt) Ltd

Mrs. D. Wimalasundera

Director - Administration

Mrs. Wimalasundera is a Senior Board Member who has been functioning as an Executive Director for over 15 years. She is a Director of Asiri Surgical Hospital PLC, Asiri Central Hospitals PLC, Asiri Diagnostic Services (Pvt) Ltd and Central Hospital (Pvt) Ltd

Mrs. Sharmini D. Nimalasuria FCMA **Group Finance Director**

Was appointed to the Board in November 2007. Mrs. Sharmini Nimalasuria counts nearly 26 years of experience in the field of Management Accounting in the Manufacturing, Trading and Service sectors. She is a fellow member of the Chartered Institute of Management Accountants (UK).

She is also a Director of Asiri Surgical Hospital PLC, Asiri Central Hospitals PLC and Central Hospital (Pvt) Ltd

Mr. P. P. Subasinghe

Mr.Subasinghe has been on the Board of Asiri Hospitals PLC for nearly 20 years. He is a leading figure in the Gem industry and has interests in real estate.

Mr. C. D. Weerasinghe

Mr. Weerasinghe, an experienced businessman was appointed to the Board in 2007. He is also a Director of Asiri Surgical Hospital PLC and Asiri Central Hospitals PLC. He runs several companies with interests in construction and real estate.

Mr. G. L. H. Premaratne

Was appointed to the Board in March 2008 after 40 years of banking experience with Commercial Bank. Mr. Premaratne is specialized in Corporate Banking, and is an Associate of the Institute of Bankers of London. He also serves on the Board of Asiri Surgical Hospital PLC, and Asiri Central Hospitals PLC. He functions as the Chairman of the Remuneration Committee and also a member of the Audit Committee of all three Hospitals. Presently he is the Chief Executive Officer & Executive Director of Sampath Bank PLC.

He is also a member of Central Hospital (Pvt) Ltd

Mr. S. A. B. Rajapaksa MBA, FCA, FCMA, MCIM

Mr. Samantha Rajapaksa has more than 20 years of both local and international experience in finance, venture capital, information technology, consulting and communication sectors. He was appointed to the Board in March 2008 and he also serves on the Board of Asiri Surgical Hospital PLC and Asiri Central Hospitals PLC. He functions as the Chairman of the Audit Committee of all three Hospitals. He is currently a Director of Softlogic Holdings (Pvt) Ltd.

He is also a Director of Central Hospital (Pvt) Ltd and also holds the position of Director/Chief Executive Officer of Softlogic Communications (Pvt) Ltd.

Mr. Rajapaksa is a Fellow of the Institute of Chartered Accountants of Sri Lanka and of the Chartered Institute of Management Accountants of UK. He is also a member of the Chartered Institute of Marketing - UK, and holds a MBA from the Post Graduate Institute of Management of the University of Sri Jayawardenapura.

Mr. Thilan Manjith Wijesinghe

Mr. Thilan Wijesinghe joined the Board of Directors of Asiri Hospital effectively on 17th March 2010. Mr. Wijesinghe graduated with honours from the State University of New York and Cornell University, USA, with three BSc Degrees in Business Administration, Industrial Engineering and Economics.

Mr. Wijesinghe pursued entrepreneurial interests by co-founding Asia Capital, which became Sri Lanka's largest investment bank in terms of market capitalization. He became the youngest ever and longest-serving head of the BOI. Mr. Wijesinghe co-founded the Sri Lanka Institute of Information Technology (SLIIT), Sri Lanka's largest IT University with over 4,000 students, where he serves to date as a Director. He also has served as CEO in Asian Hotels Corporation, MJF Group, makers of Dilmah Tea, leisure sector, Forbes & Walker Ltd. He briefly functioned as Group Managing Director of Overseas Realty (Ceylon) PLC.

CHAIRMAN'S REVIEW



It is my privilege to present the Annual Report and Audited Accounts of the Asiri Group of Companies for the financial year 2009/2010. Despite a challenging external business environment, the Group has made significant strides, with its performance exceeding the most optimistic expectations. I am pleased to declare that this year, more than ever, the Asiri Group of Companies has carved out an impressive footprint in the vital sector of healthcare.

The Government of Sri Lanka's mooting of the healthcare master plan upto 2016 has established an enduring framework for an advanced healthcare system in the country. The continued emphasis on providing high quality healthcare solutions by both the private and public sector will receive a vital boost with this move and enhance much-needed growth in the sector.

During the period under review, we have inaugurated many initiatives that have directly contributed to our profitability and I am delighted to bring these to your notice.

Strong Performance

During the period ending 31st March 2010, Asiri Hospitals attained a healthy growth in profitability. The nine-month period ending 31st December 2009 was especially productive, as we recorded a net profit growth of 158% to reach Rs. 142 million, when compared to the same period in the previous year. Sales grew by 16% to Rs. 2.9 billion during the final nine months, while earnings per share as at 31st December 2009 climbed to Rs. 0.16 - compared to Rs. 0.06 in the previous year. In recent years, the Asiri Group of Companies has been investing heavily in expanding its business portfolio in the private healthcare sector, in order to benefit its customers with a superior quality of service and to ensure value addition for shareholders in the years ahead.

Revolutionizing Healthcare

Our vision of constructing what is the most state-of-the-art hospital in Sri Lanka was realized this year with the completion of 'The Central'. The hospital became operational during the year under review and boasts of being the most state-of-the-art medical facility in the country that is poised to redefine the standards of local healthcare.

The new hospital offers one-of-a-kind facilities in the country, including a private Neuro-Surgical and Neuro-Trauma Unit; 12 advanced operating theatres, including special theatres dedicated to neurosurgery, maternity, genitourinary, orthopaedics and ophthalmology; as well as an ultra modern accident and emergency (A&E) facility and the most superlative ICU facility in Sri Lanka. We envision 'The Central' to be at the forefront of the medical tourism market and its facilities should further attract a significant share of the local market that habitually seeks medical treatment overseas.

Bright Future

The Asiri Group of Companies is the largest healthcare group in Sri Lanka. We continue to invest heavily in the latest technology to usher in superior patient treatment and care. In a bid to avoid complacency in our leadership role, we are forging ahead to consolidate our pole position by initiating several innovative ventures that will be unique to the healthcare industry in the country, while establishing new milestones in the healthcare industry. Meanwhile, the number of patients we serve continues to grow.

'Asiri Amazing Care' was an innovative venture inaugurated by us during this year, which offers 24-hour emergency medical care services.

A fully fledged laboratory facility is due to open in Jaffna by October this year. Significantly, Asiri Hospital which has the most advanced and preferred Diagnostic Laboratory service in the country has been further strengthened by the acquisition of several high end diagnostic tools such as the latest Olympus auto analyzer currently available. Moreover, the laboratory is completely equipped to carry out a battery of new diagnostic tests hitherto not available in the country such as the tests for Swine Flu. This will further ensure its position as the most advanced diagnostic laboratory in the country.

In a bid to enhance its reach, Asiri Hospitals (Matara), a wholly owned subsidiary of Asiri Group of Companies, has made a strategic acquisition of Matara Medi House Pvt. Ltd., which is a 40-bed hospital in Matara town. This take-over will transform the healthcare services in Matara and surrounding areas, will eliminate the need to travel to Colombo for quality medical care and also make Asiri a household name in the country.

The Asiri Group of Hospitals is committed to maintaining high standards in environmental management throughout its operations and services, in compliance with applicable environmental laws and regulations of Sri Lanka. The Asiri Group's best practices in this area ensure that it takes due account of its responsibility to protect the environment and the safety and health of its employees, and generally conduct its activities in a socially responsible manner.

In order to make these efforts more meaningful and transparent, the Asiri Group of Hospitals has launched a companywide programme to develop and implement an Environment Management System within the Group, which will lead to third-party certification of the company in the ISO 14001 International Standard.

CHAIRMAN'S REVIEW Contd...

While we have completed an eventful and most satisfying financial year, many more initiatives have been set in motion that are still in their infancy. We are confident that once these initiatives take shape, we will hone our products and services further, becoming the most sought after healthcare provider in the country. Our commitment to excellence continues to spur us on to provide world-class health facilities right here in Sri Lanka.


Appreciation

In conclusion, I extend my sincere thanks to the Board of Directors in supporting all our initiatives through the year and in ensuring that we stay true to our vision. On this note it was with a tinge of sadness that we bade farewell to Mr. Jayasinghe who retired after 20 years of yeomen service to the board.

I would also like to express my gratitude to the Asiri team for their hard work that has been instrumental in the Group's success.

On behalf of the entire Board and the team at Asiri, I wish to acknowledge our valued shareholders for their support. My vote of thanks will not be complete without mentioning our loyal customers who have repeatedly placed their faith in us and who inspire us to enhance healthcare facilities in the county.

Dr. D. S. Rajapaksa Chairman



RISK MANAGEMENT

Risk is associated with any business. The type of risk and the degree to which it affects a particular business varies. Uncertainties provide both risk and opportunity with a potential to erode or enhance the enterprise value. The Board of Directors are mindful of these uncertainties and through the Management at various levels have put in place adequate systems to identify in advance occurrence of such risks and to exercise remedial measures to minimize the impact. Regular reviews are done to ensure that the systems introduced function effectively and the impact, if any, on the performance and the assets of the Company.

Service Quality and Reputation Risk

The Company has systems to ensure the provision of a quality service to its patients so that they are satisfied and retained. In today's world, good reputation has become an organisation's most valuable asset. "Asiri" has developed into a leading household brand name. The Company has recognized the need to protect itself from loss of reputation and against sanctions arising from noncompliance with laws, regulations and ethical standards.

Operational Risk

The Company has a satisfactory system of internal controls in place to mitigate operational risk. Periodic checks are carried out to ensure that the system of internal controls in place is of quality and also cost effective. Regular reviews are undertaken to ensure that appropriate infrastructure and adequate insurance cover is available to safeguard the Company's assets and minimize any financial losses.

Credit Risk

The company admits any patient by placing a deposit or in an emergency even without a deposit. Further, it admits patients of corporate clients. There is a risk of a patient not having adequate funds to settle his/her bills at the time of discharge. In order to mitigate such risk the Company issues interim bills to the patients requesting to settle bills periodically. Further there is a risk of corporate clients settlements being delayed or non payment of a bill. Further the Company evaluates credit worthiness of companies before granting credit facilities to corporate clients.

64 Slice CT

Interest Rate Risk

Interest rate risk is the Company's exposure to adverse movement in interest rates. The Company has obtained multiple facilities from various banks for working capital, capital expenditure and investment at varying terms and conditions.

Compliance with Laws and Regulations

Legal Risks are those risks resulting from legal consequences of transactions, with inadequate documentation, legal or regulatory issues and other factors that may result in contracts with counter parties becoming unenforceable causing unexpected financial losses.

In addition to complying with the Colombo Stock Exchange, Securities and Exchange Commission and Companies Act disclosure requirements, the Company also complies with Sri Lanka Accounting Standards.

Technological Obsolescence

The health industry is a sector in which frequent innovations are made. The non-availability of state of the art technology can have an impact on the company's performance. The Company makes regular investments in cutting edge technology and staff are trained for the optimal application of existing technology.

Investment Risk

A common uncertainty associated with investment is that it may not provide the desired returns. The Company invests substantial sums in Capital Expenditure on expansion and providing new services in addition to investments in other companies. Returns on such investments are closely monitored and benefits are periodically evaluated.

Information Security and Loss of Data

The environment that the Company operates, is getting more and more computerized. Loss of important data or inability to access systems due to technical failures is another risk that we need to be mindful of. Regular maintenance of equipment, daily backups, offsite storage and round the clock IT support are some the strategies adopted to mitigate such risk.

The hospital maintains a lot of confidential data of its patients. Employees are made aware of importance of the security of such information. The Company has introduced a password policy in this regard.

CORPORATE GOVERNANCE

Corporate Governance is the system by which companies are directed, managed and controlled.

The board manages the Company on behalf of the shareholders and is responsible to the shareholders for creating and delivering sustainable shareholder value through the management of the group's business. The Directors exercise their good-faith business judgment with respect to the best interest of the Company.

Board of Directors

The Board comprises of four Executive Directors and seven non-Executive Directors. Their profiles appear on page 8 of the Annual Report. The Board of Executive Directors generally has a responsibility for making and implementing operational decisions and running the Group's business. The non-Executive Directors support the skills and experience of the executive Directors, contributing to the formulation of policy and decision-making through their knowledge and experience of other business sectors.

Board Meetings and Attendance

The Board generally meets once a month. Special Board Meetings are also held as and when needed. Scheduled Board meetings are arranged well in advance to ensure, as far as possible, that Directors can manage their time commitments. All Directors are provided with supporting documents and relevant information for each meeting and are expected to prepare themselves for and to attend all Board meetings, shareholders meetings and all meetings of the committees on which they serve, unless there are exceptional circumstances that prevent them from doing so.

Over the past year the Board held 11 meetings and the attendance is given below.

Appraisal of the Managing Director

The performance of the Managing Director is reviewed every year by the Board. The Managing Director is accountable to the Board and is responsible for the day-to-day operations of the Company while ensuring that corporate goals are achieved making the optimum use of resources available.

Time Commitment

The Board dedicates adequate time to discharge their duties effectively. In addition to Board meetings, they attend sub-committee meetings and make decisions via circular resolutions.

Appointment to the Board

New appointments to the Board are based on collective decisions of the Board. In making new appointments, the Board considers the composition of the Board in order to assess whether they have the right mix of skills and experience to manage the Company. The Board aims to appoint Independent non-Executive Directors who have the skills and experience need for a comprehensive understanding of the Group's activities.

Re-election of Directors

As per the Articles of Association of the Company one third of the directors shall retire from office at each Annual General Meeting (AGM) and offer themselves for re-election. Any Directors appointed during the year seek re-election at the next AGM. The Managing Director is not subject to retirement by rotation.

Independence of the Directors

Mr. T. M. Wijesinghe, Dr. S. Selliah and Dr. D. S. Rajapaksa function as independent directors of the Company.

Dr. D. S. Rajapaksa	I	(Chairman)	10/11
Dr. S. Selliah	I	(Deputy Chairman)	11/11
Mr. A. K. Pathirage	ED	(Managing Director)	11/11
Dr. K. M. P. Karunaratne	ED		11/11
Mrs. D. Wimalasundera	ED		10/11
Mrs. S. D. Nimalasuria	ED		11/11
Mr. H. N. Jayasinghe	I	(ceased to be a director w.e.f. 09/09/2009)	5/5
Mr. P. P. Subasinghe	NED		9/11
Mr. C. D. Weerasinghe	NED		5/11
Mr. G. L. H. Premaratne	NED		10/11
Mr. S. A. B. Rajapaksa	NED		9/11
Mr. T. M. Wijesinghe	I	(appointed w.e.f.17/03/2010)	-

Key

ED - Executive Director

Independent non-executive Director

NED – Non-executive Director

The Chairman and Managing Director

The roles of the Chairman and the Managing Director are separate. The Chairman's main responsibility is to lead and manage the Board to ensure that it operates effectively and fully discharges its legal and regulatory responsibilities. The Board has delegated the responsibility of the day-to-day management of the Company to the Managing Director, who is responsible for recommending strategy to the Board, leading the Executive Directors and for making and implementing operational decisions.

As per the Rules issued by the Colombo Stock Exchange, Mr. T. M. Wijesinghe meets all the criteria of independence. Dr. S. Selliah meets all the criteria of independence except one. Dr. D. S. Rajapaksa meets all the criteria except two.

Dr. S. Selliah and Dr. D. S. Rajapaksa are also Directors of Asiri Surgical Hospital PLC and Asiri Central Hospitals PLC in which majority of other Directors of Asiri Hospitals PLC are employed and Directors.

Dr. D. S. Rajapaksa was appointed to the Board on 27th June 1995 and therefore has been serving on the Board for more than 9 years.

CORPORATE GOVERNANCE Contd...

The Board having evaluated all the factors concluded that their independence has not been impaired due to them serving on the Board for more than 9 years and serving on the Boards of other companies in which majority of other Directors of Asiri Hospitals PLC are employed and / or are directors.

Access to Independent Professional Advice

All Directors have access to the advice of the Company Secretary and independent professional advice is available to Directors in appropriate circumstances on request at the Company's expense.

Remuneration of the Directors

The remuneration of the Directors is determined by the Board and disclosed on page 40 of the Annual Report.

Company Secretary

Messrs Secretaries & Registrars (Pvt) Ltd, acts as the Company Secretary. The role of the secretary is dealing with Directors at board meetings and with the Shareholders. The Company Secretary attends Board Meetings and ensures that minutes are kept of all proceedings at the Board Meetings. The Company Secretary Advises the Board and ensures that proper procedures and applicable rules and regulations are followed by the Board.

Board Committees

Certain responsibilities of the Board are delegated to Board Committees to assist the Board in carrying out its functions. The two principal Board Committees are:-

Audit Committee

Mr. S. A. B. Rajapaksa - Chairman Dr. D. S. Rajapaksa Dr. S. Selliah Mr. G. L. H. Premaratne

The Audit Committee meets at least four times a year with the Finance Director and the external auditors to review, inter alia, the Group's annual and interim financial statements, internal audit, compliance reports and reviews the effectiveness of the Group's system of internal control. Periodically, it also approves and reviews the appointment and retirement of external Auditors, as well as their relationship with the Group.

Remuneration Committee

Mr. G. L. H. Premaratne - Chairman Dr. D. S. Rajapaksa Dr. S. Selliah

The Remuneration Committee regularly takes advice from external consultants acknowledged as experts in their fields. The Remuneration Committee usually meets at least twice a year. Its role is to make recommendations to the Board on the following.

- Remuneration policy for Executive Directors
- Remuneration policy and specific packages for certain senior executives
- Employee benefits and long term incentive schemes

The Group's remuneration policy is based on the following principles.

 To deliver improved shareholder value by ensuring that individual performance and reward reflect and reinforce the business objectives of the Group.

- To support the recruitment, motivation and retention of high quality senior executives
- To ensure that performance is the key factor in determining individual reward
- To communicate the reward structure clearly and effectively to executives and shareholders

The Committee is not responsible for setting the level of remuneration of non-executive Directors, which is determined by the Board.

Responsibilities

The Board and its committees are supplied with full and timely information to enable them to discharge their responsibilities. It is the responsibility of the Board of Directors to ensure good corporate governance. Good corporate governance requires that the Board must govern the Company with integrity. This includes the following:-

- Exercise leadership, entrepreneurship, integrity and judgment in directing the Company so as to achieve continuing prosperity in a manner based on transparency, accountability and responsibility.
- Ensure a managed and effective process of Board appointments
- Determine the Company's purpose and values, strategy and ensure that procedures and practices are in place
- Monitor and evaluate the implementation of strategies and policies for better management performance
- Ensure compliance with the relevant laws, regulations and codes of best practice
- Communicate with shareholders effectively and serve the legitimate interest of the shareholders
- Periodic and timely reporting to shareholders of the progress and performance of the Company
- Review processes and procedures regularly and ensure that internal control is effective
- Identify key risk areas and ensure that these risks are addressed and managed effectively
- Appoint and evaluate the performance of the Managing Director
- Approve the Annual Budget
- Authorisation of Directors' conflicts or possible conflicts of interest
- Determination of independence of non-executive Directors
- Ensure the continuation of the Company as a going concern

Investor Relations

The Annual General Meeting, Annual Report of the Company and Quarterly Reports are the principal means of communication with the shareholders.

CORPORATE GOVERNANCE contd...

Compliance with the Corporate Governance Rules of the Colombo Stock Exchange

 $The following \ disclosures \ are \ made \ in \ conformity \ with \ Section \ 7 \ of the \ Rules \ of the \ Colombo \ Stock \ Exchange: \ and \ Colombo \ Stock \ Exchange: \ Colombo \ Exchange: \ Colombo$

SECTION	CRITERIA	HAS THE COMPANY MET THE CRITERIA
7.10.1	Non-Executive Directors	Complied with.
		Out of 11 directors 7 are non-executive directors.
7.10.2	Independent Directors	Complied with.
		There are three independent directors on the Board. Please refer page 12.
7.10.3	Disclosures relating to Directors	Mr. T. M. Wijesinghe meets all the criteria set out in Rule 7.10.4 for determining the independence of directors. Dr. S. Selliah meets all the criteria except one. Dr. D. S. Rajapaksa meets all the criteria except two. Please refer to Page 12.
7.10.5	Remuneration Committee	Complied with. Comprises of Three non-executive directors including two independent directors. The names of the members of the committee are given in the page 13 of the Annual Report.
7.10.6	Audit Committee	Complied with. Comprises of four non-executive directors including two independent directors. The report of the committee is given on page 13. The Group Finance Director attends all the meetings.

ETHICS COMMITTEE



Fully Equipped Laboratory

The Ethics Committee of the Asiri Group of Hospitals was constituted to serve as an advisory body on matters relating to conduct of research and clinical trials within the Asiri Group of Hospitals. The committee is entrusted with the task of accepting proposals for research, conducting scientific and ethic review of such proposals, granting or refusing ethics clearance, and monitoring. The committee has so far reviewed experimental therapy and clinical trial protocols submitted to it by clinicians at Asiri. These include protocols on experimental stem cell therapy for Parkinson's Disease and spinal cord transaction; and a phase II trial for rheumatoid arthritis using an anti TNF alpha antibody. The committee is constituted and operates according to International Committee on Harmonization of Good Clinical Practice Guidelines (ICH-GCP) and is a member of the Forum for Ethics Review Committees in Sri Lanka.

Members:

Prof. Rohan .W. Jayasekara, (Chairperson)

Professor of Anatomy and Director of Human Genetics Unit, Faculty of Medicine, University of Colombo.

Mr. Arittha Wickramanayake,

Attorney at Law, Nithya Partners.

Dr. Malik Fernando,

Member of Ethics Review Committee of Sri Lanka Medical Association and also Faculty of Medicine, University of Colombo.

Dr. Fred Perera,

Consultant Neurosurgeon.

Prof. Kemal. I. Deen,

Professor of Surgery, Department of Surgery, Faculty of Medicine, University of Kelaniya (Ragama).

Dr. Siva Selliah,

Deputy Chairman of Asiri Group of Hospitals.

Mrs. Varuni Amunugama Fernando,

Attorney-at-Law. Co-founder and joint Managing Director of Triad (Pvt) Ltd and their Group of subsidiary companies.

Dr. Indrani Amarasinha,

Consultant Surgeon.

REMUNERATION COMMITTEE REPORT

The Remuneration committee is a sub-committee of the Board constituted under the Company's Corporate Governance policies for the purpose of recommending the remuneration of Senior Management. The members of the Committee comprise of one Non-Executive Independent Director and two Non-Executive Directors. The Names of the Committee members are stated in the Corporate Governance Report on page 12.

The Directors' emoluments are disclosed on page 40.

The Committee meets annually. The Committee has acted within the parameters set by its terms of reference.

G. L. H. Premaratne

Chairman - Remuneration Committee

Colombo August 25, 2010

OPD





Pharmacy

FINANCIAL Reports



ANNUAL REPORT OF THE BOARD OF DIRECTORS

The Directors of Asiri Hospitals PLC have pleasure in presenting to the members their report together with the audited financial statements of the Company and the audited consolidated financial statements of the group for the year ended 31st March 2010.

Principal Activities and Nature

The principal activity of the Company continues to be that of carrying out Health Care and Hospital Services.

There has been no significant change in the nature of the Company's principal activities during the year.

Review of Operations

A review of the operations of the Group and its performance during the year is contained in the Chairman's Review on pages 9 to 10 of the Annual Report. This review together with the Financial Statements reflects the state of affairs of the Company and the Group. These reports form an integral part of the Directors' Report.

Financial Statements

The financial statements of the Company and the Group are given on pages 23 to 44.

Auditor's Report

The Auditor's Report on the financial statements is given on page 22.

Accounting Policies

The accounting policies adopted in the preparation of the financial statements are given on pages 27 to 30. There was no change in the accounting policies adopted.

Internal Control

The Board has overall responsibility for the Company's system of internal control and to review its effectiveness. The internal control system has been designed to meet the particular needs of the organization concerned, and the risk to which it is exposed, and by its nature can provide reasonable but not absolute assurance against material mis-statement or loss. The Board is satisfied with the effectiveness of the internal control system for the period upto the date of signature of the accounts.

Directorate

The following Directors held Office during the year under review.

Dr. D. S. Rajapaksa (Chairman) Dr. S. Selliah (Deputy Chairman) Mr. A. K. Pathirage (Managing Director)

Dr. K. M. P. Karunaratne Mrs. D. Wimalasundera Mrs. S. D. Nimalasuria

Mr. H. N. Jayasinghe (ceased to be a director w.e.f. 9th September 2009)

Mr. P. P. Subasinghe Mr. C. D. Weerasinghe Mr. G. L. H. Premaratne Mr. S. A. B. Rajapaksa

Mr. T. M. Wijesinghe (appointed w.e.f. 17th March 2010)

In terms of Article 24(6) of the Articles of Association of the Company, Dr. D. S. Rajapaksa, Mr. P. P. Subasinghe and Mrs. S. D. Nimalasuria retire by rotation and being eligible offer themselves for re-election.

In terms of Article 24(2) of the Articles of Association of the Company, Mr. T. M. Wijesinghe retires at the forthcoming Annual General Meeting and being eligible offers himself for re-election.

Directors' Shareholding

Directors' interest in shares of the Company as at 31st March 2010 were as follows.

	No.	of shares
Name of Director	2010	2009
Dr. D. S. Rajapaksa	2,238,420	2,238,420
Mr. A. K. Pathirage	368,120	368,120
Dr. K. M. P. Karunaratne	5,201,850	5,329,270
Mrs. D. Wimalasundera	9,748,130	8,770,090
Mr. S. D. Nimalasuria	7,180	7,180
Mr. P. P. Subasinghe	11,594,280	11,594,280
Mr. C. D. Weerasinghe	9,375,500	9,375,500

Interest Register

The Interest Register is maintained by the Company as per the Companies Act No. 7 of 2007. All Directors have disclosed their interests pursuant to Section 192(2) of the said Act.

Directors' interests in contracts and proposed contracts with the Company

Directors' interests in contracts, both direct and indirect are referred to in note 31 to the Financial Statements. The Directors have no direct or indirect interest in any other contract or proposed contract with the Company.

Directors' Remuneration

Directors' remuneration in respect of the Company and the Group for the financial year 2009/2010 are given in note 25 to the Financial Statements on page 40.

Donations

The donations made by the Company during the year amounted to Rs. $536,403/-(2008/2009 \, \text{Rs}. 284,000/-)$.

Auditors

Messrs Amarasekera & Co., Chartered Accountants, are willing to continue as Auditors of the Company and a resolution proposing their re-appointment will be tabled at the Annual General Meeting.

As far as the Directors are aware the Auditors Messrs Amarasekera & Co does not have any relationship (other than that of an auditor) with the Company. The Auditors also does not have any interest in the Company or in the subsidiary companies.

ANNUAL REPORT OF THE BOARD OF DIRECTORS Contd...

Acquisitions

The Director of Asiri Hospitals PLC (AHL) wishes to inform the shareholders that Asiri Hospital Matara (Pvt) Ltd., which is a fully owned subsidiary of AHL acquired the entire issued shares of Matara Medi House (Pvt) Ltd. on 31st March 2010.

Capital Expenditure

The capital expenditure of the group and the company during the year amounted to Rs. 3,153 Mn. & Rs. 44 Mn. respectively (2008/2009 - Group Rs. 1,966 Mn & Company - Rs. 29 Mn) details of which are given in note 3 to the financial statements.

Property, Plant & Equipment

The movement in property, plant and equipment during the year under review is set out in note 3 to the financial statements.

Dividends

The Directors recommend to the shareholders that the Interim Dividend of Rs. 0/75 per share (before subdivision) paid on 17th August 2009 be considered as the Final Dividend for the year ended 31st March 2010.

Stated Capital

The stated capital of the Company as at 31st March 2010 was Rs. 1,636,244,012/-. There was no change in the stated capital of the Company during the year under review.

Reserves

The total reserves of the Group and the Company as at 31st March 2010 amounted to Rs. 5,208 Mn and Rs. 2,527Mn respectively. The composition of reserves is shown in the Statement of Changes in Equity in the financial statements.

Shareholders' Information

The distribution of shareholders is indicated on page 45 in the Annual Report. There were 5,410 registered shareholders as at 31st March 2010.

Share Information

Information on share trading is given on page 45 of the Annual Report.

Post Balance Sheet Event

No circumstances have arisen and no material events have occurred since the Balance Sheet date, which would require adjustments to, or disclosure in the accounts other than those disclosed in the Financial Statements and this Report.

Statutory Payments

The Directors to the best of their knowledge and belief are satisfied that all statutory payments in relation to employees and the government have been made up to date.

Going Concern

The Board is satisfied that the Company has adequate resources to continue its operations in the foreseeable future and the Directors have adopted the going-concern basis in preparing the accounts.

Annual General Meeting

The Thirtieth Annual general Meeting of the Company will be held at Hotel Janaki, Fife Road, Colombo 05 on Thursday the 30th day of September 2010 at 12.30 p.m. The Notice of the 30th Annual General Meeting is on page 49 of the Annual Report.

For and on behalf of the Board

sgd. DIRECTOR Mr. A.K. Pathirage sgd. DIRECTOR Mrs. S.D. Nimalasuria sgd. SECRETARY Secretaries & Registrars (Pvt) Ltd.

Colombo August 25, 2010

STATEMENT OF DIRECTORS RESPONSIBILITIES

The responsibility of the Directors, in relation to the financial statements of the Company differ from the responsibilities of the Auditors, which are set out in the Report of the Auditors on page 22.

The Companies Act No. 07 of 2007 stipulates that the Directors are responsible for preparation and presentation of the financial statements and other statutory reports. These documents need to be prepared in accordance with the relevant provisions of the Companies Act No. 7 of 2007, the Sri Lanka Accounting and Auditing Standards Act No. 15 of 1995 and the Listing Rules of the Colombo Stock Exchange. Company law requires the Directors to prepare financial statements for each financial year, giving a true and fair view of the state of affairs of the Company at the end of the financial year, and of the profit or loss of the Company for the financial year, which comply with the requirements of the Companies Act.

The Directors consider that, in preparing financial statements set out on pages 23 to 44 of the Annual Report, appropriate accounting policies have been selected and applied in a consistent manner and supported by reasonable and prudent judgments and estimates, and that all applicable accounting standards have been followed. The Directors confirm that they are justified in adopting on a going concern basis in preparing the financial statements since adequate resources are available to continue operations in the foreseeable future.

The Directors are responsible for keeping proper accounting records, which disclose reasonable accuracy, at any time, the financial position of the Company and enable them to ensure that the financial statements comply with the Companies Act No. 7 of 2007.

They are also responsible for safeguarding the assets of the Company and for taking reasonable steps for the prevention and detection of fraud and other irregularities. In this regard the Directors have instituted an effective and comprehensive system of internal control.

The Directors are required to prepare financial statements and to provide the external auditors with every opportunity to take whatever steps and undertake whatever inspections they may consider to be appropriate to enable them to give their independent audit opinion.

The directors are of the view that they have discharged their responsibilities as set out in this statement.

Compliance Report

The Directors confirm that to the best of their knowledge, all taxes, duties and levies payable by the Company, all contributions, levies and taxes payable on behalf of and in respect of the employees of the Company and other known statutory dues as were due and payable by the Company as at the Balance Sheet date have been paid or, where relevant provided for, in arriving at the financial results for the year under review.

For and on behalf of the Board

Sgd.

Secretaries & Registrars (Pvt) Ltd Secretaries

AUDIT COMMITTEE REPORT

The Audit Committee is appointed by the Board of Directors and comprises of two Independent Directors and two Non-Executive Directors. The Names of the Audit Committee members are stated in the Corporate Governance Report on Page 13.

The Audit Committee examines any matters relating to the financial reporting system, the system of internal control over financial reporting, the audit process and the Company's process for monitoring compliance with laws and regulations. As and when required it requests additional information from the management in order to satisfy itself on the adequacy of the controls in place. The Audit Committee also recommends to the Board, the appointment and fees of external auditors.

The Audit Committee met on four occasions during the year to examine the effectiveness of the Company's internal control system and the system for monitoring compliance with laws and regulations.

The Audit committee also reviewed and approved the Annual and Interim financial statements prior to the final approval by the board and also assessed major businesses and controlled risks of the company.

The Audit Committee recommend to the Board of Directors that M/s Amarasekara & Company be re-appointed as the auditors of the company for the financial year ending 31st March 2011, subject to the approval of the shareholders at the Annual General Meeting.

Samantha Rajapaksa Chairman - Audit Committee

August 25, 2010





Comfort amidst our specialized care

INDEPENDENTAUDITOR'S REPORT

To The Shareholders of Asiri Hospitals PLC

Report on the Financial Statements

 We have audited the accompanying financial statements of Asiri Hospitals PLC, the Consolidated Financial Statements of the Company and its subsidiaries as at 31 March 2010 which comprise the Balance Sheet as at 31 March 2010, and the Income Statement, Statement of Changes in Equity and Cash Flow statement for the year then ended, and a summary of significant accounting policies and other explanatory notes as set out on pages 23 - 44.

Management's Responsibility for the Financial Statements

2. Management is responsible for the preparation and fair presentation of these financial statements in accordance with Sri Lanka Accounting Standards. This responsibility includes: designing, implementing and maintaining internal control relevant to the preparation and fair presentation of financial statements that are free from material misstatement, whether due to fraud or error; selecting and applying appropriate accounting policies; and making accounting estimates that are reasonable in the circumstances.

Scope of Audit and Basis of Opinion

- Our responsibility is to express an opinion on these financial statements based on our audit. We conducted our audit in accordance with Sri Lanka Auditing Standards. Those standards require that we plan and perform the audit to obtain reasonable assurance whether the financial statements are free from material misstatement.
- 4. An audit includes examining, on a test basis, evidence supporting the amounts and disclosures in the financial statements. An audit also includes assessing the accounting policies used and significant estimates made by management, as well as evaluating the overall financial statement presentation.
- We have obtained all the information and explanations which to the best of our knowledge and belief were necessary for the purposes of our audit. We therefore believe that our audit provides a reasonable basis for our opinion.

Opinion Company

6. In our opinion, so far as appears from our examination, the Company maintained proper accounting records for the year ended March 31, 2010 and the financial statements give a true and fair view of the Company's state of affairs as at March 31, 2010 and its results and cash flows for the year then ended in accordance with Sri Lanka Accounting Standards.

Consolidated

7. In our opinion, the Consolidated Financial Statements give a true and fair view of the state of affairs as at March 31, 2010 and the results and cash flows for the year then ended, in accordance with Sri Lanka Accounting Standards, of the Company and its subsidiaries dealt with thereby, so far as concerns the shareholders of the Company.

Report on Other Legal and Regulatory Requirements

 These financial statements also comply with the requirements of Section 153 (2) to 153 (7) of the Companies Act No. 07 of 2007.

sgd.

Amarasekera & Company Chartered Accountants

COLOMBO, July 07, 2010.

BALANCE SHEET AS AT MARCH 31, 2010

		GR	OUP	COMPANY		
	Note	2010	2009	2010	2009	
ASSETS		Rs. '000	Rs. '000	Rs. '000	Rs. '000	
Non - Current Assets						
Property, Plant and Equipment Leasehold Properties	3 4	10,468,659 125,123	7,153,675 129,898	1,175,227	1,239,085	
Intangible Assets Investment in Subsidiaries	5 6.2	198,783	199,684	2,703,851	2,271,443	
Other Investments Interest Free Loans	6.3	558 12,333	362 13,333	401	362	
Total Non Current Assets		10,805,456	7,496,952	3,879,479	3,510,890	
Current Assets	_	0.40.000	207.452	07.404	07.000	
Inventories Trade and Other Receivables	7 8	243,629 277,818	207,152 370,668	87,401 81,924	87,000 60,806	
AHL - Employees' Share Trust Fund Amount Due from Related Parties	9 10	60,000	60,000	60,000 92,708	60,000 146,224	
Income Tax Paid in Advance	18	-	-	-	10,392	
Cash and Cash Equivalents Total Current Assets	21.1	159,987 741,434	81,700 719,520	20,239 342,272	22,782 387,204	
Total Assets		11,546,890	8,216,472	4,221,751	3,898,094	
EQUITY AND LIABILITIES						
Equity Stated Capital	11	1,636,244	1,636,244	1,636,244	1,636,244	
Capital Reserves	12	358,404	358,404	358,404	358,404	
Retained Earnings		635,696 2,630,344	371,758 2,366,406	532,045 2,526,693	414,275 2,408,923	
Minority Interest Total Equity		2,577,738 5,208,082	912,164 3,278,570	2,526,693	2,408,923	
		3,200,002	3,210,310	2,320,030	2,400,320	
Non - Current Liabilities Interest Bearing Loans and Borrowings	13	2,093,923	3,074,698	308,324	466,941	
Non - Interest Bearing Loans and Borrowings Deferred Tax Liabilities	14 15	54,633 100,346	59,746 115,087	97,319	- 114,126	
Retirement Benefit Obligations	16	116,528	78,887	70,461	46,171	
Other Payables Total Non Current Liabilities		69,519 2,434,949	98,626 3,427,044	476,104	627,238	
Current Liabilities						
Trade and Other Payables Income Tax Liabilities	17 18	407,168 98,773	267,397 6,641	80,674 82,177	77,022	
Dividends Payable		31,449	23,226	31,448	23,226	
Amounts Due to Related Parties Interest Bearing Loans and Borrowings	19 13	2,702,937	596,857	52,334 462,943	9,116 347,835	
Non - Interest Bearing Liabilities Bank Overdrafts	14 21.2	5,113 658,420	5,113 611,624	509,378	404,735	
Total Current Liabilities	21.2	3,903,859	1,510,858	1,218,954	861,933	
Total Equity and Liabilities		11,546,890	8,216,472	4,221,751	3,898,094	

I Certify that the Financial Statements of the Company comply with the requirements of the Companies Act, No. 7 of 2007.

(Sgd.) Priyal De Silva Group Financial Controller

The Board of Directors is Responsible for Preparation and Presentation of these Financial Statements, Approved and Signed for and on behalf of the Board by,

(Sgd.) Ashok Pathirage (Sgd.) Sharmini Nimalasuria Managing Director Finance Director

Audit Report on Page 22

Figures in brackets indicate deductions

The Accounting Policies and Notes on pages 27 through 44 form an integral part of these Financial Statements.

INCOME STATEMENTFOR THE YEAR ENDED MARCH 31, 2010

		GRO	OUP	СОМ	PANY
	Note	2010 Rs. '000	2009 Rs. '000	2010 Rs. '000	2009 Rs. '000
Revenue		3,889,031	3,338,907	1,519,882	1,332,425
Cost of Services		(2,125,716)	(1,809,725)	(837,211)	(773,929)
Gross Profit		1,763,315	1,529,182	682,671	558,496
Other Income	23	58,451	54,228	76,225	99,560
Administrative Expenses		(822,263)	(722,658)	(282,671)	(288,891)
Expenses on Private Placement		(40,571)	-	-	-
Distribution Cost		(23,028)	(13,741)	(7,565)	(5,596)
Finance Cost	24	(495,578)	(610,504)	(196,217)	(228,775)
Profit Before Taxation	25	440,326	236,507	272,443	134,794
Income Tax Expense	26	(122,610)	(38,377)	(87,978)	(1,843)
Profit for the Year		317,716	198,130	184,465	132,951
Attributable to: Equity Holders of the Parent Company Minority Interest		184,876 132,840 317,716	77,745 120,385 198,130		
Basic Earnings Per Share	27	0.21	0.09	0.21	0.15
Dividend Per Share	20	0.08	0.15	0.08	0.15

Audit Report on Page 22
Figures in brackets indicate deductions
The Accounting Policies and Notes on pages 27 through 44 form an integral part of these Financial Statements.

STATEMENT OF CHANGES IN EQUITY FOR THE YEAR ENDED MARCH 31, 2010

Balance as at April 01, 2008

Transfer to Stated Capital Revaluation for the Year Adjustments Due to Changes in Stake Net Profit for the Year Dividends Paid by Subsidiaries

Dividends Paid - Interim

Balance as at March 31, 2009

Net Profit for the Year Adjustments Due to Changes in Stake

Dividend Paid - Interim Dividends Paid by Subsidiaries

Issue of Shares by Subsidiaries

Balance as at March 31, 2010

CC	'n	л	ΟΔ	N	V
\sim	ш	ш	₩.	м	

Balance as at April 01, 2008

Net Profit for the Year Revaluation for the Year Transfer to Stated Capital Dividend Paid - Interim

- Final

Balance as at March 31, 2009

Net Profit for the Year Dividend Paid - Interim

Balance as at March 31, 2010

Note	Share Application Pending Allotment	Stated Capital	Revaluation Reserves	Retained Earning	Minority Interest	Total
	Rs. '000	Rs. '000	Rs. '000	Rs. '000	Rs. '000	Rs. '000
	924,834	711,410	48,062	427.404	578,014	2,689,724
			40,002	421,404	1	
	(924,834)	924,834		-	288,265	288,265
	-	-	310,342	-		310,342
	-	-	-	-	(12,702)	(12,702)
	-	-	-	77,745	120,385	198,130
	-	-	-	-	(61,799)	(61,799)
20	-	-	-	(66,695)	-	(66,695)
20	-	-	-	(66,695)	-	(66,695)
	-	1,636,244	358,404	371,758	912,163	3,278,570
	-	-	-	184,876	132,840	317,716
	-	-	-	145,757	(151,334)	(5,577)
20	-	-	-	(66,695)	-	(66,695)
	-	-	-		(33,754)	(33,754)
	-	-	-	-	1,717,822	1,717,822
	_	1,636,244	358,404	635,696	2,577,738	5,208,082
			====		=,=::,::00	=,==0,00=

Note	Share Application & Pending	Stated Capital	Revaluation Reserves	Retained Earning	Minority Interest	Total
	Allotment Rs. 000	Rs. 000	Rs. 000	Rs. 000	Rs. '000	Rs. 000
	924,834	711,410	48,062	414,714	-	2,099,020
	-	-	-	132,951	-	132,951
	-	-	310,342	-	-	310,342
	(924,834)	924,834	-	-	-	-
20	-	-	-	(66,695)	-	(66,695)
20				(66,695)		(66,695)
		1,636,244	358,404	414,275		2,408,923
	-	-	-	184,465	-	184,465
20				(66,695)		(66,695)
	_	1,636,244	358,404	532,045	-	2,526,693

Audit Report on Page 22

Figures in brackets indicate deductions

The Accounting Policies and Notes on pages 27 through 44 form an integral part of these Financial Statements.

CASH FLOW STATEMENTFOR THE YEAR ENDED MARCH 31, 2010

	GRO	OUP	СОМ	PANY
	2010 Rs. '000	2009 Rs. '000	2010 Rs. '000	2009 Rs. '000
Cash Flow from Operating Activities Profit Before Taxation	440,326	236,507	272,443	134,794
Adjustments for:	440,320	230,307	212,443	134,734
Depreciation	307,585	266,418	108,139	107,833
Amortization of Leasehold Assets	4,775	4,738	-	-
(Profit) / Loss on Sale of Property, Plant & Equipment	(34)	(2,848)	-	-
Provision for Bad Debts	137	-	137	-
Change in Value of Short Term Investments Provision for Retiring Gratuity	(39) 43,381	823 15,661	(39) 27,549	666 10,041
Interest Expense	495,461	610,504	196,217	228,775
Income from Investments	(16,661)	(19,158)	(39,015)	(70,230)
Operating Profit Before Changes in Working Capital	1,274,931	1,112,645	565,431	411,879
Changes in Working Capital				
(Increase) / Decrease in Inventories	(31,132)	(31,199)	(401)	(11,136)
(Increase) / Decrease in Trade and Other Receivables	98,949	129,131	(21,118)	23,797
(Increase) / Decrease Amounts Due from Related Parties	-	-	53,384	(23,283)
Increase / (Decrease) Amounts Due to Related Parties Increase / (Decrease) in Trade and Other Payables	83,537	82,061	43,218 3,652	(114,683) (7,149)
Cash Generated from Operations	1,426,284	1,292,638	644,166	279,425
Interest Paid	(494,373)	(609,498)	(196,217)	(228,775)
Retiring Gratuity Paid	(8,035)	(6,535)	(3,259)	(3,105)
Taxes Paid	(45,219)	(45,937)	(12,219)	(27,845)
Net Cash Generated from Operating Activities	878,657	630,669	432,471	19,700
Cash Flow from Investing Activities				
Acquisition of Property, Plant and Equipment	(217,767)	(692,344)	(44,279)	(29,220)
Other Investments	(157)	-	(432,408)	-
Capital Work-in-Progress Acquisition of a Subsidiary - Note 22	(2,935,486)	(1,273,585)	-	-
Acquisition of a Subsidiary - Note 22 Investments in existing Subsidiaries	(179,526)	(27,658)	-	(274,308)
Proceeds from Disposal of Property, Plant and Equipment	1,209	8,529	-	(274,000)
Interest Received	16,661	19,158	1,764	5,911
Dividend Received			37,251	64,319
Net Cash used in Investing Activities	(3,315,066)	(1,965,900)	(437,671)	(233,298)
Cash Flow from Financing Activities				
Dividends Paid	(58,472)	(114,981)	(58,473)	(114,981)
Dividends paid to minority by Subsidiaries Proceeds from Long Term Loans	(33,754) 2,206,273	(61,799) 3,386,560	490,000	500,000
Repayment of Long Term Loans	(1,357,857)	(2,719,112)	(532,925)	(862,096)
Proceeds from Issue of Shares to Minority	1,717,823	288,265	(002,020)	(002,000)
Interest Free Loan	(1,000)	(1,000)	-	-
Repayment of Non- Interest Bearing Liabilities	(5,113)	(4,706)	(588)	
Net Cash Flow from / (used in) Financing Activities	2,467,900	773,226	(101,986)	(477,077)
Net Change in Cash and Cash Equivalents During the Year	31,491	(562,005)	(107,187)	(690,675)
Cash & Cash Equivalents at Beginning of the Year	(529,924)	32,081	(381,952)	308,723
Cash & Cash Equivalents at End of the Year - Note 21	(498,433)	(529,924)	(489,139)	(381,952)
Cash & Cash Equivalents at End of the Year Represent;				
Cash at Banks & in Hand	159,987	81,700	20,239	22,782
Bank Overdrafts	(658,420)	(611,624)	(509,378)	(404,734)

(498,433)

(529,924)

(489,139)

(381,952)

Audit Report on Page 22
Figures in brackets indicate deductions
The Accounting Policies and Notes on pages 27 through 44 form an integral part of these Financial Statements.

NOTES TO THE FINANCIAL STATEMENTS

FOR THE YEAR ENDED MARCH 31, 2010

SUMMARY OF SIGNIFICANT ACCOUNTING POLICIES

CORPORATE INFORMATION

1.1 General

Asiri Hospitals PLC is a public limited liability Company, incorporated and domiciled in Sri Lanka and listed on the Colombo Stock Exchange. The Registered Office of the Company is located at No. 181, Kirula Road, Colombo 05.

1.2 Principal Activities and Nature of Operations

The principal activity of the Company is to operate a hospital, to provide healthcare services and invest in healthcare sector. Main activities of the Group Companies are as follows:

Asiri Hospitals PLC Asiri Surgical Hospital PLC Asiri Diagnostic Services (Pvt) Ltd

Asiri Hospital Matara (Pvt) Ltd Asiri Central Hospital PLC Central Hospital (Pvt) Ltd

- Providing Healthcare Services
- Providing Healthcare Services
- To operate a Diagnostic Laboratory in Kandy
- Providing Healthcare Services
 Providing Healthcare Services
- Providing Healthcare Services

1.3 Date of Authorization for Issue

The Financial Statements of Asiri Hospitals PLC for the year ended 31st March 2010 was authorized for issue in accordance with a resolution of the Board of Directors on 07th July 2010

1.4 Companies in the Group

The Group Financial Statements include the results of the Asiri Surgical Hospital PLC, Asiri Diagnostic Services (Pvt) Ltd, Asiri Hospital Matara (Pvt) Ltd, Asiri Central Hospital PLC and Central Hospital (Pvt) Ltd. The percentage of ownership is as follows

 Asiri Surgical Hospital PLC
 29.45%

 Asiri Diagnostic Services (Pvt) Ltd
 65.54%

 Asiri Hospital Matara (Pvt) Ltd
 100.00%

 Asiri Central Hospital PLC
 65.20%

(Directly & Indirectly)

Central Hospital (Pvt) Ltd - 65.15%

(Directly & Indirectly)

Matara Medi House (Pvt) Ltd - 100.00% (Indirectly)

2 SUMMARY OF SIGNIFICANT ACCOUNTING POLICIES

2.1 BASIS OF PREPARATION

These financial statements presented in Sri Lankan Rupees have been prepared on a historical basis, unless otherwise stated.

2.1.1 Statement of compliance

The balance sheet, statement of income, changes in equity and cash flows, together with accounting policies and notes, ("Financial Statements") of the Company as at 31st March 2010 and for the year then ended, comply with the Sri Lanka Accounting Standards (SLAS) issued by the Institute of Chartered Accountants of Sri Lanka.

These Financial Statements presented in Sri Lankan Rupees Thousands (Rs '000), have been prepared on a historical cost basis except for the revaluation of certain Property, Plant & Equipment and Other Investments, which are stated at the market values.

2.1.2 Consolidation Policy

(a) Basis of Consolidation

The Financial Statements of the Group represent the consolidation of the Financial Statements of the Company and its Subsidiaries, and companies over which it has control. Control exists when the Company has the power, directly or indirectly, to govern financial and operation policies of an entity so as to obtain benefits from its activities. In assessing control, potential voting rights that presently are exercisable or convertible are taken into account.

Acquisition of subsidiaries are accounted for using the purchase method of accounting and results have been incorporated from the date of acquisition or incorporation.

(b) Financial Year

All companies in the Group have a common financial year which ends on 31st March.

(c) Intra Group Transactions

Revenue, expenses and balances relating to Intra-Group transactions have been eliminated in full.

(d) Goodwill

Goodwill acquired in a business combination is initially measured at cost being the excess of the cost of the business combination over the group's interest in the net fair value of the identifiable assets and liabilities. Goodwill is reviewed for impairment, annually or more frequently if events or changes in circumstances indicate that the carrying value may be impaired.

For the purpose of impairment testing, goodwill acquired in a business combination is, from the acquisition date, allocated to groups of cash-generating units that are expected to benefit from the synergies of the combination. Impairment is determined by assessing the recoverable amount of the cash-generating unit to which the goodwill relates. Where the recoverable amount of the cash generating unit is less than the carrying amount, an impairment loss is recognized. The impairment loss is allocated first to reduce the carrying amount of any goodwill allocated to the unit and then to the other assets pro-rata to the carrying amount of each asset in the unit.

2.1.3 Going Concern

The Directors have made an assessment of the Company's ability to continue as a going concern and they do not intend either to liquidate or to cease trading.

2.1.4 Comparative Information

The accounting policies have been consistently applied by the Company unless otherwise stated.

Notes to the Financial Statements continued on Page 28

NOTES TO THE FINANCIAL STATEMENTS FOR THE YEAR ENDED MARCH 31, 2010

2.1.5 Foreign Currency Translation

All foreign exchange transactions are converted to Sri Lankan Rupees, which is the reporting currency, at the rates of exchange prevailing at the time the transactions were effected. Monetary assets and liabilities denominated in foreign currencies are translated to Sri Lankan Rupee equivalents using year-end spot foreign exchange rates. Non-monetary assets and liabilities are translated using exchange rates that existed when the values were determined. The resulting gains and losses are accounted for in the Income Statement.

2.1.6 Taxation

a) Current Taxation

Provisions for Income Tax are based on the element of Income and Expenditure as reported in the Financial Statements and computed in accordance with the provisions of relevant tax statutes.

Asiri Hospitals PLC and Asiri Diagnostic Services (Pvt) Ltd are liable to pay tax on business income earned at the current effective tax rate of 35%.

Asiri Central Hospital PLC pays income tax at 2% of the turnover. Subsequent to the expiration of 5 year tax exemption period on the year of assessment 2005/2006. Asiri Central Hospital PLC opted in to concessionary tax period of 15 years from year of assessment 2006/2007as per the agreement entered in to with BOI on September 1992.

Profits of the Subsidiary company, Asiri Surgical Hospital PLC, pursuant to the agreement dated 1st June 2000 entered into with the Board of Investment under section 17 of the Board of Investment Law the Asiri Surgical Hospital PLC is exempt from the business of operating a two tier hospital and providing healthcare services, for a period of 10 years commencing from March 31, 2004. This exemption expires on 31st March 2014.

Profits of the Subsidiary company, Asiri Hospital Matara (Pvt) Ltd, pursuant to the agreement dated May 25, 2007 entered in to with the Board of Investment under section 17 (2) of the Board of Investment Law No. 4 of 1978 the Asiri Hospital Matara (Pvt) Ltd is exempt from the business of providing health care services, for a period of 8 years.

b) Economic Service Charge

As per the provisions of the Finance Act No. 11 of 2004, Economic Service Charge (ESC) is payable on the liable turnover at specified rates. ESC paid is deductible from the Company's income tax liability. Any unclaimed amount can be carried forward and set off against the income tax payable for a further five (05) years. However, with regards to the tax free companies ESC has been charged to the Income Statement.

c) Deferred Taxation

Deferred Taxation is provided on the liability method. The Tax effect of all timing differences that occur where items are allowed for income tax purposes in a period different from those recognized in Financial Statements is included in the provisions for deferred taxation, at current rate of taxation.

With regard to Asiri Surgical Hospital PLC, Asiri Central Hospital PLC and Asiri Hospital Matara (Pvt) Ltd, the provisions of the Income Tax Act is not applicable as per above stated agreement signed with the BOI, hence there are no timing differences as at the Balance Sheet date. As such requirement of provisioning of deferred tax does not arise.

2.1.7 Borrowing Cost

Borrowing costs are recognized as an expense in the period in which they are incurred, except to the extent where borrowing costs that are directly attributable to the acquisition, construction or production of an asset that takes a substantial period of time to get ready for its intended use or sale, are capitalized as part of the asset.

2.2 SIGNIFICANT ACCOUNTING JUDGMENTS, ESTIMATES AND ASSUMPTIONS

Judgments

For the purpose of applying the company's accounting policies, management has made the following judgments apart from those involving estimations, which has the most significant effect on the amounts recognized in the financial statements.

Defined Benefit Plans

The cost of defined benefit plans - Gratuity is determined using actuarial valuations. The actuarial valuation involves making assumptions about discount rates, future salary increases and mortality rates. Due to the long-term nature of these plans, such estimates are subject to significant uncertainty. All assumptions are reviewed at each reporting date.

2.3 VALUATION OF ASSETS AND THEIR MEASUREMENT BASES

2.3.1 Inventories

Inventories are valued at the lower of costs and net realizable value, after making due allowances for obsolete and slow moving items. Net realizable value is the price at which inventories can be sold in the ordinary course of business less the estimated cost of completion and the estimated cost necessary to make the sale.

The cost incurred in bringing inventories to its present location and conditions are accounted for using the following cost formula:-

Pharmaceuticals
- At actual cost on first-in first-out basis
Surgical and Other Consumables
- At actual cost on first-in first-out basis
Goods in Transit
- At actual cost

2.3.2 Trade and Other Receivables

Trade receivables are stated at the amounts they are estimated to realize. Other receivables and dues from Related Parties are recognized at cost.

NOTES TO THE FINANCIAL STATEMENTS

FOR THE YEAR ENDED MARCH 31, 2010

2.3.3 Cash and Cash Equivalents

Cash and cash equivalents are defined as cash in hand, demand deposits and short-term highly liquid investments, readily convertible to known amounts of cash and subject to insignificant risk of changes in value.

For the purpose of cash flow statement, cash and cash equivalents consist of cash in hand and deposits in banks net of outstanding bank overdrafts. Investments with short maturities i.e. three months or less from the date of acquisition are also treated as cash equivalents.

2.3.4 Property, Plant and Equipment

a) Cost /Valuation

Property, Plant & Equipment is initially stated at cost. Where an asset is subsequently revalued, such Property Plant & Equipment are carried at revalued amounts less subsequent depreciation thereon. All other Property, Plant & Equipment are stated at historical cost less accumulated depreciation. When an asset is revalued, any increase in the carrying amount is directly credited to the revaluation surplus. It reverses a previous revaluation decrease relating to the same asset, which previously recognized it as an expense in the income statement. In these circumstances the increase is recognized as an income to the extent of the previous written down value. When an assets' carrying amount is decreased as a result of revaluation, the decrease is recognized as an expense unless it reverses a previous increment relating to that assets, in which case it charge against any related revaluations surplus, to the extent that the decrease does not exceed the amount held in the revaluation surplus in respect of an asset, is transferred directly to the accumulated profits on retirement or disposal of the assets.

b) Restoration Costs

Expenditure incurred on repairs or maintenance of property, plant and equipment in order to restore or maintain the future economic benefits expected from originally assessed standard of performance, is recognized as an expense when incurred.

c) Depreciation

The provision for depreciation is calculated by using a straight-line method on the cost of all Property, Plant and Equipment in order to write off such amounts over the following estimated useful lives by equal installments.

Leasehold Land - Over 99 Years - Period of Lease Buildings on Leasehold Land - Over 50 Years Medical Equipment - Over 10 Years Office Equipment - Over 05 Years - Over 10 Years Furniture & Fittings - 03 to 10 Years Kitchen Equipment - Over 10 Years Generator Air Conditioners - 04 to 10 Years Housekeeping Equipment - Over 10 Years - 02 to 10 Years Laundry Equipment Motor Vehicles - 04 to 05 Years Tools & Equipment - Over 10 Years - Over 10 Years Computers - Over 05 Years - Over 10 Years Medical Instruments

Depreciation will commence from the month following commencement of commissioning/utilizing the asset and cease charging of depreciation once disposed/ not utilized.

d) Derecognition

An item of property, plant and equipment is derecognised upon disposal or when no future economic benefits are expected from its use or disposal. Any gain or loss arising on derecognition of the asset (calculated as the difference between the net disposal proceeds and the carrying amount of the asset) is included in the income statement in the year the asset is derecognised.

e) Impairment of Assets

The Group assesses at each reporting date whether there is an indication that an asset may be impaired. If any such indication exists, or when annual impairment testing for an asset is required, the Group makes an estimate of the asset's recoverable amount. An asset's recoverable amount is the higher of an asset's or cash-generating unit's fair value less costs to sell and its value in use and is determined for an individual asset, unless the asset does not generate cash inflows that are largely independent of those from other assets or groups of assets.

Where the carrying amount of an asset exceeds its recoverable amount, the asset is considered impaired and is written down to its recoverable amount. In assessing value in use, the estimated future cash flows are discounted to their present value using a pre-tax discount rate that reflects current market assessments of the time value of money and the risks specific to the asset. In determining fair value less costs to sell, an appropriate valuation model is used. These calculations are corroborated by valuation multiples, quoted share prices for publicly traded subsidiaries or other available fair value indicators.

Impairment losses of continuing operations are recognized in the income statement in those expense categories consistent with the function of the impaired asset, except for property previously revalued where the revaluation was taken to equity. In this case the impairment is also recognized in equity up to the amount of any previous revaluation.

Notes to the Financial Statements continued on Page 30

NOTES TO THE FINANCIAL STATEMENTS FOR THE YEAR ENDED MARCH 31, 2010

For assets excluding goodwill, an assessment is made at each reporting date as to whether there is any indication that previously recognized impairment losses may no longer exist or may have decreased. If such indication exists, the Group makes an estimate of recoverable amount. A previously recognized impairment loss is reversed only if there has been a change in the estimates used to determine the asset's recoverable amount since the last impairment loss was recognized. If that is the case the carrying amount of the asset is increased to its recoverable amount. That increased amount cannot exceed the carrying amount that would have been determined, net of depreciation, had no impairment loss been recognized for the asset in prior years. Such reversal is recognized in the income statement unless the asset is carried at revalued amount, in which case the reversal is treated as a revaluation increase. Impairment losses recognized in relation to goodwill are not reversed for subsequent increases in its recoverable amount.

2.3.5 Leases

Finance Leases - Where the Company is the Lessee

Property, Plant and Equipment on finance leases, which effectively transfer to the Company substantially all of the risk and benefits incidental to ownership of the leased item are capitalized at the inception of the lease at the fair value of the leased property or, if lower, at the present value of the minimum lease payments. Capitalized leased assets are disclosed as Property, Plant and Equipment and depreciated/ amortized consistently with that of owned assets as described under Property, Plant and Equipment.

2.3.6 Investments

Dealing Securities

These are marketable securities acquired and held with the intention of re-sale over a short period of time. Such securities are recorded at the market value on an aggregate in total. Adjustments for fall in/ increase in the market value are accounted by charging the difference to the Income Statement.

Investments in Subsidiaries

In the company's Financial Statements Investments in subsidiaries have been accounted for at cost, net of any impairment losses.

2.4 LIABILITIES AND PROVISIONS

2.4.1 Provisions

Provisions are recognized when the company has a present obligation (legal or constructive) as a result of a past event, where it is probable that an outflow of resources embodying economic benefits will be required to settle the obligation and a reliable estimate can be made of the amount of the obligation. If the effect of the time value of money is material, provisions are determined by discounting the expected future cash flows at a pre-tax rate that reflects current market assessments of the time value of money and, where appropriate, the risks specific to the liability. Where discounting is used, the increase in the provision due to the passage of time is recognized as an interest expense.

2.4.2 Retirement Benefit Obligations

a) Defined Benefit Plan - Gratuity

The cost of defined benefit plans - Gratuity is determined using actuarial valuations. The Group measures the present value of the promised retirement benefits for gratuity, which is a defined benefit plan with the advice of an independent professional actuary at the end of every financial year using the Projected Unit Credit Method (PUC) as required by Sri Lanka Accounting Standards No. 16, Employee Benefits (Revised 2006).

The actuarial valuation involves making assumptions about discount rates, future salary increases and mortality rates. Due to the long-term nature of these plans, such estimates are subject to significant uncertainty. All assumptions are reviewed at each reporting date.

The item is stated under Retirement Benefit Liability in the Balance Sheet.

b) Defined Contribution Plan - Employees' Provident Fund & Employees' Trust Fund

Employees are eligible for Employees' Provident Fund and Employees' Trust Fund Contributions in line with respective statutes and regulations. The Company contributes 12% and 3% of gross emoluments of employees to Employees' Provident Fund and Employees' Trust Fund respectively.

2.5 INCOME STATEMENT

2.5.1 Revenue Recognition

Revenue is recognized to the extent that it is probable that the economic benefits will flow to the Company and the revenue and associated costs incurred or to be incurred can be reliably measured. Revenue is measured at the fair value of the consideration received or receivable net of trade discounts and sales taxes. The following specific criteria are used for the purpose of recognition of revenue.

a) Rendering of Services

Revenue from rendering of services is recognized in the accounting period in which the services are rendered or performed.

b) Interest

Interest Income is recognized as the interest accrues unless collectibles is in doubt.

c) Others

Other income is recognized on an accrual basis.

2.5.2 Expenditure Recognition

a) Expenses are recognized in the income statement on the basis of a direct association between the cost incurred and the earning of specific items of income. All expenditure incurred in the running of the business and in maintaining the Property, Plant & Equipment in a state of efficiency has been charged to income Statement in arriving at the profit for the year.

b) For the purpose of presentation of the Income Statement the directors are of the opinion that nature of expenses method & function of expenses method presents fairly the elements of the Company's performance, and hence such presentation method is adopted.

Notes to the Financial Statements continued on Page 31

NOTES TO THE FINANCIAL STATEMENTS FOR THE YEAR ENDED MARCH 31, 2010

PROPERTY, PLANT AND EQUIPMENT Free Hold Group	As at 01.04.2009	Additions/ Transfers	Acquisition of Subsidiaries	Disposals/ Write offs/ Transfers	As At 31.03.2010
Gross Carrying Amounts	Rs. '000	Rs. '000	Rs. '000	Rs. '000	Rs. '000
At Cost / Valuation	0 107 707	0.067	201 000		2 500 052
Land & Buildings Plant & Machinery	3,197,787 26,920	2,367	381,899		3,582,053 26,920
Buildings on Leasehold Land	886,197	48,220	-	-	934,417
Medical Equipment	1,623,641	103,981	79,840	(1,230)	1,806,232
Furniture & Fixtures and Equipment	599,949	6,840	4,777	(191)	611,375
Office Equipment	65,391	9,097	142	(273)	74,357
Sundry Equipment Kitchen Equipment	33,771 18,530	332 1,172	13,836 302	-	47,939 20,004
Televisions & Cassette Recorder	2,882	1,172	-	-	2,882
Tools & Equipment	56,403	978	-	-	57,381
Push Cycle	12	-	-	-	12
Generator	22,282	16,969	-	-	39,251
Water Pump	383	4 70 4	-	-	383
Motor Vehicles Computers	42,772 21,823	4,734 4,161	256 3,038	-	47,762 29,022
Air Conditioners	116,324	11,479	3,000	-	127,803
Container	105	,	-	-	105
House Keeping Equipment	-	12,690	-	-	12,690
Elevators	32,333	2,449			34,782
Total Value of Depreciable Assets	6,747,505	225,469	484,090	(1,694)	7,455,370
In the Course of Construction					
Building Work-in-Progress	1,624,642	2,935,486		(11,156)	4,548,972
Leasehold	8,372,147	3,160,955	484,090	(12,850)	12,004,342
Motor Vehicles	2,512	3,454	_	_	5,966
Total Gross Carrying Amount	8,374,660	3,164,409	484,090	(12,850)	12,010,308
	As at	Charge for	Acquisition	Disposals/	As At
	01.04.2009	the year	of	Write offs/	31.03.2010
			Subsidiaries	Transfers	
Depreciation	Rs. '000	Rs. '000	Rs. '000	Rs. '000	Rs. '000
		1101 000		1101 000	1101 000
Land & Buildings	72,432	13,363	_	-	85,795
Land & Buildings Plant & Machinery	72,432 23,245		-	-	85,795
Plant & Machinery Buildings on Leasehold Land	23,245 53,545	13,363 1,170 18,550	:	-	85,795 24,415 72,095
Plant & Machinery Buildings on Leasehold Land Medical Equipment	23,245 53,545 590,470	13,363 1,170 18,550 167,917	- - - 10,300	- - - (315)	85,795 24,415 72,095 768,372
Plant & Machinery Buildings on Leasehold Land Medical Equipment Furniture & Fixtures and Equipment	23,245 53,545 590,470 315,101	13,363 1,170 18,550 167,917 43,083	- - 10,300 573	-	85,795 24,415 72,095 768,372 358,553
Plant & Machinery Buildings on Leasehold Land Medical Equipment Furniture & Fixtures and Equipment Office Equipment	23,245 53,545 590,470 315,101 29,611	13,363 1,170 18,550 167,917 43,083 22,845	- - - 10,300 573 57	- - - (315)	85,795 24,415 72,095 768,372 358,553 52,513
Plant & Machinery Buildings on Leasehold Land Medical Equipment Furniture & Fixtures and Equipment	23,245 53,545 590,470 315,101	13,363 1,170 18,550 167,917 43,083	- - 10,300 573	- - - (315)	85,795 24,415 72,095 768,372 358,553
Plant & Machinery Buildings on Leasehold Land Medical Equipment Furniture & Fixtures and Equipment Office Equipment Sundry Equipment	23,245 53,545 590,470 315,101 29,611 26,294	13,363 1,170 18,550 167,917 43,083 22,845 1,000	- - 10,300 573 57 1,401	- - - (315)	85,795 24,415 72,095 768,372 358,553 52,513 28,695 10,751
Plant & Machinery Buildings on Leasehold Land Medical Equipment Furniture & Fixtures and Equipment Office Equipment Sundry Equipment Kitchen Equipment Televisions & Cassette Recorder Tools & Equipment	23,245 53,545 590,470 315,101 29,611 26,294 8,602 1,079 18,357	13,363 1,170 18,550 167,917 43,083 22,845 1,000 2,089	- - 10,300 573 57 1,401	- - - (315)	85,795 24,415 72,095 768,372 358,553 52,513 28,695 10,751 1,367
Plant & Machinery Buildings on Leasehold Land Medical Equipment Furniture & Fixtures and Equipment Office Equipment Sundry Equipment Kitchen Equipment Televisions & Cassette Recorder Tools & Equipment Push Cycle	23,245 53,545 590,470 315,101 29,611 26,294 8,602 1,079 18,357 5	13,363 1,170 18,550 167,917 43,083 22,845 1,000 2,089 288 5,712	- - 10,300 573 57 1,401	- - - (315)	85,795 24,415 72,095 768,372 358,553 52,513 28,695 10,751 1,367 24,069 6
Plant & Machinery Buildings on Leasehold Land Medical Equipment Furniture & Fixtures and Equipment Office Equipment Sundry Equipment Kitchen Equipment Televisions & Cassette Recorder Tools & Equipment Push Cycle Generator	23,245 53,545 590,470 315,101 29,611 26,294 8,602 1,079 18,357 5	13,363 1,170 18,550 167,917 43,083 22,845 1,000 2,089 288 5,712 1 2,228	- - 10,300 573 57 1,401	- - - (315)	85,795 24,415 72,095 768,372 358,553 52,513 28,695 10,751 1,367 24,069 6 12,952
Plant & Machinery Buildings on Leasehold Land Medical Equipment Furniture & Fixtures and Equipment Office Equipment Sundry Equipment Kitchen Equipment Televisions & Cassette Recorder Tools & Equipment Push Cycle Generator Water Pump	23,245 53,545 590,470 315,101 29,611 26,294 8,602 1,079 18,357 5 10,724 235	13,363 1,170 18,550 167,917 43,083 22,845 1,000 2,089 288 5,712 1 2,228 38	10,300 573 57 1,401 60	- - - (315)	85,795 24,415 72,095 768,372 358,553 52,513 28,695 10,751 1,367 24,069 6 12,952 273
Plant & Machinery Buildings on Leasehold Land Medical Equipment Furniture & Fixtures and Equipment Office Equipment Sundry Equipment Kitchen Equipment Televisions & Cassette Recorder Tools & Equipment Push Cycle Generator	23,245 53,545 590,470 315,101 29,611 26,294 8,602 1,079 18,357 5	13,363 1,170 18,550 167,917 43,083 22,845 1,000 2,089 288 5,712 1 2,228 38 7,704	- - 10,300 573 57 1,401	- - - (315)	85,795 24,415 72,095 768,372 358,553 52,513 28,695 10,751 1,367 24,069 6 12,952 273 30,382
Plant & Machinery Buildings on Leasehold Land Medical Equipment Furniture & Fixtures and Equipment Office Equipment Sundry Equipment Kitchen Equipment Televisions & Cassette Recorder Tools & Equipment Push Cycle Generator Water Pump Motor Vehicles	23,245 53,545 590,470 315,101 29,611 26,294 8,602 1,079 18,357 5 10,724 235 22,576	13,363 1,170 18,550 167,917 43,083 22,845 1,000 2,089 288 5,712 1 2,228 38	10,300 573 57 1,401 60 - - - - 102	- - - (315)	85,795 24,415 72,095 768,372 358,553 52,513 28,695 10,751 1,367 24,069 6 12,952 273 30,382
Plant & Machinery Buildings on Leasehold Land Medical Equipment Furniture & Fixtures and Equipment Office Equipment Sundry Equipment Kitchen Equipment Televisions & Cassette Recorder Tools & Equipment Push Cycle Generator Water Pump Motor Vehicles Computers Air Conditioners Container	23,245 53,545 590,470 315,101 29,611 26,294 8,602 1,079 18,357 5 10,724 235 22,576 9,806 31,006 18	13,363 1,170 18,550 167,917 43,083 22,845 1,000 2,089 288 5,712 1 2,228 38 7,704 3,782 12,370 642	10,300 573 57 1,401 60 - - - - 102	- - - (315)	85,795 24,415 72,095 768,372 358,553 52,513 28,695 10,751 1,367 24,069 6 12,952 273 30,382 14,692 43,376 660
Plant & Machinery Buildings on Leasehold Land Medical Equipment Furniture & Fixtures and Equipment Office Equipment Sundry Equipment Kitchen Equipment Televisions & Cassette Recorder Tools & Equipment Push Cycle Generator Water Pump Motor Vehicles Computers Air Conditioners	23,245 53,545 590,470 315,101 29,611 26,294 8,602 1,079 18,357 5 10,724 235 22,576 9,806 31,006 18	13,363 1,170 18,550 167,917 43,083 22,845 1,000 2,089 288 5,712 1 2,228 38 7,704 3,782 12,370 642 3,244	10,300 573 57 1,401 60 - - 102 1,104	(315) (204)	85,795 24,415 72,095 768,372 358,553 52,513 28,695 10,751 1,367 24,069 6 12,952 273 30,382 14,692 43,376 660 10,599
Plant & Machinery Buildings on Leasehold Land Medical Equipment Furniture & Fixtures and Equipment Office Equipment Sundry Equipment Kitchen Equipment Televisions & Cassette Recorder Tools & Equipment Push Cycle Generator Water Pump Motor Vehicles Computers Air Conditioners Container	23,245 53,545 590,470 315,101 29,611 26,294 8,602 1,079 18,357 5 10,724 235 22,576 9,806 31,006 18	13,363 1,170 18,550 167,917 43,083 22,845 1,000 2,089 288 5,712 1 2,228 38 7,704 3,782 12,370 642	10,300 573 57 1,401 60 - - - - 102	- - - (315)	85,795 24,415 72,095 768,372 358,553 52,513 28,695 10,751 1,367 24,069 6 12,952 273 30,382 14,692 43,376 660
Plant & Machinery Buildings on Leasehold Land Medical Equipment Furniture & Fixtures and Equipment Office Equipment Sundry Equipment Kitchen Equipment Televisions & Cassette Recorder Tools & Equipment Push Cycle Generator Water Pump Motor Vehicles Computers Air Conditioners Container Elevators	23,245 53,545 590,470 315,101 29,611 26,294 8,602 1,079 18,357 5 10,724 235 22,576 9,806 31,006 18	13,363 1,170 18,550 167,917 43,083 22,845 1,000 2,089 288 5,712 1 2,228 38 7,704 3,782 12,370 642 3,244	10,300 573 57 1,401 60 - - 102 1,104	(315) (204)	85,795 24,415 72,095 768,372 358,553 52,513 28,695 10,751 1,367 24,069 6 12,952 273 30,382 14,692 43,376 660 10,599 1,539,565
Plant & Machinery Buildings on Leasehold Land Medical Equipment Furniture & Fixtures and Equipment Office Equipment Sundry Equipment Kitchen Equipment Televisions & Cassette Recorder Tools & Equipment Push Cycle Generator Water Pump Motor Vehicles Computers Air Conditioners Container Elevators Leasehold	23,245 53,545 590,470 315,101 29,611 26,294 8,602 1,079 18,357 5 10,724 235 22,576 9,806 31,006 18 7,355 1,220,462	13,363 1,170 18,550 167,917 43,083 22,845 1,000 2,089 288 5,712 1 2,228 38 7,704 3,782 12,370 642 3,244 306,025	10,300 573 57 1,401 60 - - 102 1,104	(315) (204)	85,795 24,415 72,095 768,372 358,553 52,513 28,695 10,751 1,367 24,069 6 12,952 273 30,382 14,692 43,376 660 10,599 1,539,565
Plant & Machinery Buildings on Leasehold Land Medical Equipment Furniture & Fixtures and Equipment Office Equipment Sundry Equipment Kitchen Equipment Televisions & Cassette Recorder Tools & Equipment Push Cycle Generator Water Pump Motor Vehicles Computers Air Conditioners Container Elevators Leasehold Motor Vehicles	23,245 53,545 590,470 315,101 29,611 26,294 8,602 1,079 18,357 5 10,724 235 22,576 9,806 31,006 18 7,355 1,220,462	13,363 1,170 18,550 167,917 43,083 22,845 1,000 2,089 288 5,712 1 2,228 38 7,704 3,782 12,370 642 3,244 306,025	10,300 573 57 1,401 60 - - - 102 1,104 - - 13,597	(315) (204) - - - - - - - (519)	85,795 24,415 72,095 768,372 358,553 52,513 28,695 10,751 1,367 24,069 6 12,952 273 30,382 14,692 43,376 660 10,599 1,539,565
Plant & Machinery Buildings on Leasehold Land Medical Equipment Furniture & Fixtures and Equipment Office Equipment Sundry Equipment Kitchen Equipment Televisions & Cassette Recorder Tools & Equipment Push Cycle Generator Water Pump Motor Vehicles Computers Air Conditioners Container Elevators Leasehold Motor Vehicles Total Depreciation	23,245 53,545 590,470 315,101 29,611 26,294 8,602 1,079 18,357 5 10,724 235 22,576 9,806 31,006 18 7,355 1,220,462	13,363 1,170 18,550 167,917 43,083 22,845 1,000 2,089 288 5,712 1 2,228 38 7,704 3,782 12,370 642 3,244 306,025	10,300 573 57 1,401 60 - - - 102 1,104 - - 13,597	(315) (204) - - - - - - - (519) - (519)	85,795 24,415 72,095 768,372 358,553 52,513 28,695 10,751 1,367 24,069 6 12,952 273 30,382 14,692 43,376 660 10,599 1,539,565 2,084 1,541,649 As at
Plant & Machinery Buildings on Leasehold Land Medical Equipment Furniture & Fixtures and Equipment Office Equipment Sundry Equipment Kitchen Equipment Televisions & Cassette Recorder Tools & Equipment Push Cycle Generator Water Pump Motor Vehicles Computers Air Conditioners Container Elevators Leasehold Motor Vehicles	23,245 53,545 590,470 315,101 29,611 26,294 8,602 1,079 18,357 5 10,724 235 22,576 9,806 31,006 18 7,355 1,220,462	13,363 1,170 18,550 167,917 43,083 22,845 1,000 2,089 288 5,712 1 2,228 38 7,704 3,782 12,370 642 3,244 306,025	10,300 573 57 1,401 60 - - - 102 1,104 - - 13,597	(315) (204) - - - - - - - (519)	85,795 24,415 72,095 768,372 358,553 52,513 28,695 10,751 1,367 24,069 6 12,952 273 30,382 14,692 43,376 660 10,599 1,539,565
Plant & Machinery Buildings on Leasehold Land Medical Equipment Furniture & Fixtures and Equipment Office Equipment Sundry Equipment Kitchen Equipment Televisions & Cassette Recorder Tools & Equipment Push Cycle Generator Water Pump Motor Vehicles Computers Air Conditioners Container Elevators Leasehold Motor Vehicles Total Depreciation Net Book Value	23,245 53,545 590,470 315,101 29,611 26,294 8,602 1,079 18,357 5 10,724 235 22,576 9,806 31,006 18 7,355 1,220,462	13,363 1,170 18,550 167,917 43,083 22,845 1,000 2,089 288 5,712 1 2,228 38 7,704 3,782 12,370 642 3,244 306,025	10,300 573 57 1,401 60 - - - 102 1,104 - - 13,597	(315) (204) - - - - - - - (519) - (519) - - (519) - - - - - - - - - - - - - - - - - - -	85,795 24,415 72,095 768,372 358,553 52,513 28,695 10,751 1,367 24,069 6 12,952 273 30,382 14,692 43,376 660 10,599 1,539,565 2,084 1,541,649 As at 01.04,2009 Rs. '000
Plant & Machinery Buildings on Leasehold Land Medical Equipment Furniture & Fixtures and Equipment Office Equipment Sundry Equipment Kitchen Equipment Televisions & Cassette Recorder Tools & Equipment Push Cycle Generator Water Pump Motor Vehicles Computers Air Conditioners Container Elevators Leasehold Motor Vehicles Total Depreciation Net Book Value At Cost / Valuation	23,245 53,545 590,470 315,101 29,611 26,294 8,602 1,079 18,357 5 10,724 235 22,576 9,806 31,006 18 7,355 1,220,462 523 1,220,985	13,363 1,170 18,550 167,917 43,083 22,845 1,000 2,089 288 5,712 1 2,228 38 7,704 3,782 12,370 642 3,244 306,025	10,300 573 57 1,401 60 - - - 102 1,104 - - 13,597	(315) (204) - - - - - - (519) - (519) - - (519) - - - - - - - - - - - - - - - - - - -	85,795 24,415 72,095 768,372 358,553 52,513 28,695 10,751 1,367 24,069 6 12,952 273 30,382 14,692 43,376 660 10,599 1,539,565 2,084 1,541,649 As at 01.04,2009 Rs. '000
Plant & Machinery Buildings on Leasehold Land Medical Equipment Furniture & Fixtures and Equipment Office Equipment Sundry Equipment Kitchen Equipment Televisions & Cassette Recorder Tools & Equipment Push Cycle Generator Water Pump Motor Vehicles Computers Air Conditioners Container Elevators Leasehold Motor Vehicles Total Depreciation Net Book Value	23,245 53,545 590,470 315,101 29,611 26,294 8,602 1,079 18,357 5 10,724 235 22,576 9,806 31,006 18 7,355 1,220,462 523 1,220,985	13,363 1,170 18,550 167,917 43,083 22,845 1,000 2,089 288 5,712 1 2,228 38 7,704 3,782 12,370 642 3,244 306,025	10,300 573 57 1,401 60 - - - 102 1,104 - - 13,597	(315) (204) - - - - - - - (519) - (519) - - (519) - - - - - - - - - - - - - - - - - - -	85,795 24,415 72,095 768,372 358,553 52,513 28,695 10,751 1,367 24,069 41,952 273 30,382 14,692 43,376 660 10,599 1,539,565 2,084 1,541,649 As at 01.04.2009 Rs. '000

NOTES TO THE FINANCIAL STATEMENTS FOR THE YEAR ENDED MARCH 31, 2010

	PROPERTY, PLANT AND EQUIPMENT	As at 01.04.2009	Additions/ Transfers	As At 31.03.2010
.2	Company Gross Carrying Amounts	Rs. '000	Rs. '000	Rs. '000
	Gross Carrying Amounts	ns. 000	ns. 000	ns. 000
	At Cost / Valuation			
	Land	401,000	-	401,000
	Buildings	397,000	2,367	399,367
	Medical Equipment	777,604	24,116	801,721
	Furniture & Fittings	38,539	531	39,070
	Office Equipment Sundry Equipment	14,475 21,735	472 109	14,947 21,844
	Kitchen Equipment	6,364	51	6,415
	Televisions & Cassette Recorder	2.105	-	2,105
	Tools & Equipment	14,132	-	14,132
	Push Cycle	12	-	12
	Generator	12,715	-	12,715
	Water Pump	244	-	244
	Motor Vehicles	24,541		24,541
	Computers Air Conditioners	17,492 32,333	3,781 264	21,273 32,597
	House Keeping Equipment	120	12,591	12,711
	Total Value of Depreciable Assets	1,760,411	44,282	1,804,693
		As at	Charge for	As At
		01.04.2009	the year	31.03.2010
	Depreciation	Rs. '000	Rs. '000	Rs. '000
	Depreciation Buildings	Rs. '000	Rs. '000 8,271	Rs. '000
	Buildings Medical Equipment	423,373	8,271 78,679	8,271 502,052
	Buildings Medical Equipment Furniture & Fittings	- 423,373 25,366	8,271 78,679 5,016	8,271 502,052 30,382
	Buildings Medical Equipment Furniture & Fittings Office Equipment	423,373 25,366 11,849	8,271 78,679 5,016 1,468	8,271 502,052 30,382 13,317
	Buildings Medical Equipment Furniture & Fittings Office Equipment Sundry Equipment	423,373 25,366 11,849 21,742	8,271 78,679 5,016 1,468 7	8,271 502,052 30,382 13,317 21,749
	Buildings Medical Equipment Furniture & Fittings Office Equipment Sundry Equipment Kitchen Equipment	423,373 25,366 11,849 21,742 2,753	8,271 78,679 5,016 1,468 7 638	8,271 502,052 30,382 13,317 21,749 3,391
	Buildings Medical Equipment Furniture & Fittings Office Equipment Sundry Equipment Kitchen Equipment Televisions & Cassette Recorder	423,373 25,366 11,849 21,742 2,753 963	8,271 78,679 5,016 1,468 7 638 210	8,271 502,052 30,382 13,317 21,749 3,391 1,173
	Buildings Medical Equipment Furniture & Fittings Office Equipment Sundry Equipment Kitchen Equipment	423,373 25,366 11,849 21,742 2,753	8,271 78,679 5,016 1,468 7 638	8,271 502,052 30,382 13,317 21,749 3,391
	Buildings Medical Equipment Furniture & Fittings Office Equipment Sundry Equipment Kitchen Equipment Televisions & Cassette Recorder Tools & Equipment	423,373 25,366 11,849 21,742 2,753 963 2,038	8,271 78,679 5,016 1,468 7 638 210 1,413	8,271 502,052 30,382 13,317 21,749 3,391 1,173 3,451
	Buildings Medical Equipment Furniture & Fittings Office Equipment Sundry Equipment Kitchen Equipment Televisions & Cassette Recorder Tools & Equipment Push Cycle Generator Water Pump	423,373 25,366 11,849 21,742 2,753 963 2,038 6	8,271 78,679 5,016 1,468 7 638 210 1,413 1 1,272	8,271 502,052 30,382 13,317 21,749 3,391 1,173 3,451 7 7,254 237
	Buildings Medical Equipment Furniture & Fittings Office Equipment Sundry Equipment Kitchen Equipment Televisions & Cassette Recorder Tools & Equipment Push Cycle Generator Water Pump Motor Vehicles	423,373 25,366 11,849 21,742 2,753 963 2,038 6 5,982 213 10,451	8,271 78,679 5,016 1,468 7 638 210 1,413 1 1,272 24 4,307	8,271 502,052 30,382 13,317 21,749 3,391 1,173 3,451 7 7,254 237 14,758
	Buildings Medical Equipment Furniture & Fittings Office Equipment Sundry Equipment Kitchen Equipment Televisions & Cassette Recorder Tools & Equipment Push Cycle Generator Water Pump Motor Vehicles Computers	423,373 25,366 11,849 21,742 2,753 963 2,038 6 5,982 213 10,451 8,584	8,271 78,679 5,016 1,468 7 638 210 1,413 1 1,272 24 4,307 2,938	8,271 502,052 30,382 13,317 21,749 3,391 1,173 3,451 7 7,254 237 14,758 11,522
	Buildings Medical Equipment Furniture & Fittings Office Equipment Sundry Equipment Kitchen Equipment Televisions & Cassette Recorder Tools & Equipment Push Cycle Generator Water Pump Motor Vehicles Computers Air Conditioners	423,373 25,366 11,849 21,742 2,753 963 2,038 6 5,982 213 10,451 8,584 7,988	8,271 78,679 5,016 1,468 7 638 210 1,413 1 1,272 24 4,307 2,938 3,253	8,271 502,052 30,382 13,317 21,749 3,391 1,173 3,451 7 7,254 237 14,758 11,522 11,241
	Buildings Medical Equipment Furniture & Fittings Office Equipment Sundry Equipment Kitchen Equipment Televisions & Cassette Recorder Tools & Equipment Push Cycle Generator Water Pump Motor Vehicles Computers Air Conditioners House Keeping Equipment	423,373 25,366 11,849 21,742 2,753 963 2,038 6 5,982 213 10,451 8,584 7,988	8,271 78,679 5,016 1,468 7 638 210 1,413 1 1,272 24 4,307 2,938 3,253 642	8,271 502,052 30,382 13,317 21,749 3,391 1,173 3,451 7 7,254 237 14,758 11,522 11,241 660
	Buildings Medical Equipment Furniture & Fittings Office Equipment Sundry Equipment Kitchen Equipment Televisions & Cassette Recorder Tools & Equipment Push Cycle Generator Water Pump Motor Vehicles Computers Air Conditioners	423,373 25,366 11,849 21,742 2,753 963 2,038 6 5,982 213 10,451 8,584 7,988	8,271 78,679 5,016 1,468 7 638 210 1,413 1 1,272 24 4,307 2,938 3,253	8,271 502,052 30,382 13,317 21,749 3,391 1,173 3,451 7 7,254 237 14,758 11,522 11,241
	Buildings Medical Equipment Furniture & Fittings Office Equipment Sundry Equipment Kitchen Equipment Televisions & Cassette Recorder Tools & Equipment Push Cycle Generator Water Pump Motor Vehicles Computers Air Conditioners House Keeping Equipment	423,373 25,366 11,849 21,742 2,753 963 2,038 6 5,982 213 10,451 8,584 7,988	8,271 78,679 5,016 1,468 7 638 210 1,413 1 1,272 24 4,307 2,938 3,253 642	8,271 502,052 30,382 13,317 21,749 3,391 1,173 3,451 7 7,254 237 14,758 11,522 11,241 660
	Buildings Medical Equipment Furniture & Fittings Office Equipment Sundry Equipment Kitchen Equipment Televisions & Cassette Recorder Tools & Equipment Push Cycle Generator Water Pump Motor Vehicles Computers Air Conditioners House Keeping Equipment	423,373 25,366 11,849 21,742 2,753 963 2,038 6 5,982 213 10,451 8,584 7,988	8,271 78,679 5,016 1,468 7 638 210 1,413 1 1,272 24 4,307 2,938 3,253 642	8,271 502,052 30,382 13,317 21,749 3,391 1,173 3,451 7 7,254 237 14,758 11,522 11,241 660
	Buildings Medical Equipment Furniture & Fittings Office Equipment Sundry Equipment Kitchen Equipment Televisions & Cassette Recorder Tools & Equipment Push Cycle Generator Water Pump Motor Vehicles Computers Air Conditioners House Keeping Equipment	423,373 25,366 11,849 21,742 2,753 963 2,038 6 5,982 213 10,451 8,584 7,988	8,271 78,679 5,016 1,468 7 638 210 1,413 1 1,272 24 4,307 2,938 3,253 642 108,139	8,271 502,052 30,382 13,317 21,749 3,391 1,173 3,451 7 7,254 237 14,758 11,522 11,241 660 629,466
	Buildings Medical Equipment Furniture & Fittings Office Equipment Sundry Equipment Kitchen Equipment Televisions & Cassette Recorder Tools & Equipment Push Cycle Generator Water Pump Motor Vehicles Computers Air Conditioners House Keeping Equipment Total Depreciation	423,373 25,366 11,849 21,742 2,753 963 2,038 6 5,982 213 10,451 8,584 7,988	8,271 78,679 5,016 1,468 7 638 210 1,413 1 1,272 24 4,307 2,938 3,253 642 108,139	8,271 502,052 30,382 13,317 21,749 3,391 1,173 3,451 7 7,254 237 14,758 11,522 11,241 660 629,466 As at
	Buildings Medical Equipment Furniture & Fittings Office Equipment Sundry Equipment Kitchen Equipment Televisions & Cassette Recorder Tools & Equipment Push Cycle Generator Water Pump Motor Vehicles Computers Air Conditioners House Keeping Equipment Total Depreciation Net Book Value	423,373 25,366 11,849 21,742 2,753 963 2,038 6 5,982 213 10,451 8,584 7,988	8,271 78,679 5,016 1,468 7 638 210 1,413 1 1,272 24 4,307 2,938 3,253 642 108,139 As At 31.03.2010 Rs. '000	8,271 502,052 30,382 13,317 21,749 3,391 1,173 3,451 7 7,254 237 14,758 11,522 11,241 660 629,466 As at 01.04.2009 Rs. '000
	Buildings Medical Equipment Furniture & Fittings Office Equipment Sundry Equipment Kitchen Equipment Televisions & Cassette Recorder Tools & Equipment Push Cycle Generator Water Pump Motor Vehicles Computers Air Conditioners House Keeping Equipment Total Depreciation	423,373 25,366 11,849 21,742 2,753 963 2,038 6 5,982 213 10,451 8,584 7,988	8,271 78,679 5,016 1,468 7 638 210 1,413 1 1,272 24 4,307 2,938 3,253 642 108,139 As At 31.03.2010	8,271 502,052 30,382 13,317 21,749 3,391 1,173 3,451 7 7,254 237 14,758 11,522 11,241 660 629,466 As at 01.04.2009

Figures in brackets indicate deductions Notes to the Financial Statements continued on Page 33

NOTES TO THE FINANCIAL STATEMENTS

FOR THE YEAR ENDED MARCH 31, 2010

3.3 Revaluation of Land and Building

Asiri Hospitals PLC has revalued its Land & Buildings on March 31, 2009 at an aggregate value of Rs 798,000,000/- by Mr. P. B. Kalugalagedara (FIV, MSIZ, IRRV, FRICS) Partner of P. B. Kalugalagedara associates, chartered valuation surveyor & estate agents. The resultant surplus on valuation of Rs 310,341,739/- had been credited to the revaluation reserve account. Since the revaluation has been accounted in 31 March 2009 there is no impact on the depreciaton charge for the year.

3.4 Finance Leases

Property, Plant & Equipment include capitalized Finance Leases. The carrying value of these assets are as follows.

Motor Coaches

Cost	Accumulated Depreciation	Net Book Value 31.03.2010
Rs. '000	Rs. '000	Rs. '000
5,966	2,084	3,882

4 LEASEHOLD PROPERTIES

The Company obtained leasehold rights to land situated at No. 21, Kirimandala Mawatha, Colombo 05 for 99 years from the Board of Investment of Sri Lanka by the agreement dated 1st June 2000. Based on the Ruling 11 of Urgent Issues Task Force (UITF) of The Institute of Chartered Accountants of Sri Lanka, it was stated at revalued amounts. As a result of a revision to said ruling, the Company now carries such leasehold rights to land, at the values recorded in the Balance Sheet as at the effective date of SLAS 19 Leases.

Further, Asiri Hospital Matara (Pvt) Ltd has obtained a lease hold rights of a building in Matara for 15 years. Renovations of the building is capitalized and amortized over the leased hold period.

Leasehold Property

Balance at Beginning of the Year Purchase / (Transfer) of Lease Rights During the Year Amortization During the Year Balance at End of the Year

GRO	OUP	COMPANY		
2010 Rs. '000	2009 Rs. '000	2010 Rs. '000	2009 Rs. '000	
129,898	133,347 1,289	1	1	
(4,775) 125,123	(4,738) 129,898	-	-	

5 INTANGIBLE ASSETS

Goodwill on Consolidation

Balance at Beginning of the Year Additions during the Year Adjustment during the Year Balance at End of the Year

Figures in brackets indicate deductions Notes to the Financial Statements continued on Page 34

GROUP				
2010 Rs. '000	2009 Rs. '000			
199,684 - (901)	184,660 15,024			
198,783	199,684			

NOTES TO THE FINANCIAL STATEMENTS FOR THE YEAR ENDED MARCH 31, 2010

			GRO	OUP	COM	PANY
6	INVESTMENTS	Note	2010 Rs. '000	2009 Rs. '000	2010 Rs. '000	2009 Rs. '000
	Investments in Subsidiaries Other Investments	6.2 6.3	558 558	362 362	2,703,851 401 2,704,252	2,271,443 362 2,271,805
6.1	Movement in the Investment Balance at Beginning of the Year Adjustment Due to Change in Investment Adjustment Due to Change in Status Balance at End of the Year		362 157 39 558	1,185 - (823) - 362	2,271,805 432,408 39 2,704,252	1,998,163 274,308 (666) 2,271,805

					COMF	PANY
6.2	Investment in Subsidiaries Quoted		No. of Shares	% of Holding	2010 Rs. '000	2009 Rs. '000
	Asiri Surgical Hospital PLC Asiri Central Hospitals PLC	Ordinary Shares Preference Shares Ordinary Shares	156,140,941 21,000,000 12,410,991	29.55% 100.00% 55.59%	251,603 630,000 1,213,447	251,603 630,000 1,213,257
	·	Ordinary Snares	12,410,391	33.39 %	2,095,050	2,094,860
	Unquoted Asiri Diagnostics Services (Pvt) Ltd Asiri Hospital Matara (Pvt) Ltd		269,140 10,000,000	66.54% 100.00%	2,691 260,000	2,691 100,000
	Central Hospitals (Pvt) Ltd Total Investments in Subsidiaries		7,389,178	10.88%	346,110 608,801 2,703,851	73,892 176,583 2,271,443
	Investments by Subsidiaries					
	Asiri Surgical Hospital PLC Asiri Central Hospital PLC	Ordinary Shares	7,303,256	32.71%	727,563	727,563
	Asiri Hospital Matara (Pvt) Ltd Matara Medi House (Pvt) Ltd	Ordinary Shares	3,100,000	100.00%	160,000	

6.3	Other	Investments	•

National Development Bank **Total Outside Investments**

ı	GRO	DUP	COMPANY		
	2010 Rs. '000	2009 Rs. '000	2010 Rs. '000	2009 Rs. '000	
	558	362	401	362	
	558	362	401	362	

Figures in brackets indicate deductions Notes to the Financial Statements continued on Page 35

NOTES TO THE FINANCIAL STATEMENTS

FOR THE YEAR ENDED MARCH 31, 2010

7 Inventories

Chemical & Test Materials Pharmaceuticals Surgical Blood Bank X-ray Consumables Foodstuff Stationery House Keeping Maintenance Genetic lab Consumables

8 Trade and Other Receivables

Trade Receivables Provision for Bad Debts

Economic Service Charge Receivable Advances Prepayments and Other Receivables

9 AHL - EMPLOYEES' SHARE TRUST FUND

Balance as at 31st March

Asiri Hospitals PLC Employee Share Trust Fund has been formed with effect from April 01, 2001 by the indenture of the trust dated March 29, 2001.

The permanent employees of the company are eligible to receive distribution of income made by the trust as specified in the indenture of the trust. However, no distribution can be made by way of transferring shares owned by the trust to beneficiaries.

Jacey Trust Services (Pvt) Ltd has been appointed as the trustees of the trust with effect from April 01, 2001.

10 AMOUNTS DUE FROM RELATED PARTIES

Asiri Hospitals Matara (Pvt) Ltd Asiri Surgical Hospitals PLC Asiri Central Hospital PLC Kalubowila Center Ragama Center

GRO	DUP	СОМ	PANY
2010 Rs. '000	2009 Rs. '000	2010 Rs. '000	2009 Rs. '000
81,083 51,472 79,428	59,010 36,380 61,778 5	54,364 16,743 6,824	41,993 16,048 6,884 5
2,118 1,222 10,119 1,992 584	2,643 1,231 11,513 14,213 580	781 598 5,229 1,107 584	781 582 6,512 13,178 580
6,510 9,101 243,629	8,653 11,146 207,152	463 708 87,401	437 87,000
144,144 (4,664)	104,715 (2,102)	48,250 (422)	30,145 (285)
139,480 6,566	102,613	47,828	29,860
83,192 48,580 277,818	212,285 55,770 370,668	34,096 81,924	30,946 60,806
211,018	370,008	01,924	00,806

GRO	DUP	COM	PANY
2010 Rs. '000	2009 Rs. '000	2010 Rs. '000	2009 Rs. '000
60,000	60,000	60,000	60,000

	COMPANY				
Relationship	2010 Rs. '000	2009 Rs. '000			
Subsidiary Subsidiary Subsidiary Joint Venture Joint Venture	78,625 8,563 1,912 3,608 92,708	80,293 60,038 1,382 3,017 1,494 146,224			

STATED CAPITAL 11

Fully Paid Ordinary Shares At the Beginning of the Year Issues of Shares At End of the Year

CAPITAL RESERVES 12

Revaluation Reserves

Balance as at the Beginning of the Year Revaluation for the Year Balance at End of the Year

13 **Interest Bearing Loans and Borrowings**

Borrowings from Related Companies Finance Leases Bank Borrowings

Repayable Within One Year Repayable after One Year

13.1 Movement

Balance at Beginning of the Year

Borrowings During the Year Loans from New Acquisitions Repayments During the Year Balance at End of the Year

An amount of Rs. 11,000,000/- has been obtained by Asiri Hospitals PLC from its subsidiary Asiri Diagnostics Services (Pvt) Ltd as non interest bearing borrowings.

20	09	2008		
Number of	Value of	Number of	Value of	
Shares In	Shares In	Shares In	Shares In	
'000	Rs. '000	'000	Rs. '000	
889,263	1,636,244	711,411	711,410	
-	-	177,852	924,834	
889,263	1,636,244	889,263	1,636,244	

GRO	OUP	COMPANY		
2010 Rs. '000	2009 Rs. '000	2010 Rs. '000	2009 Rs. '000	
358,404 	48,062 310,342 358,404	358,404 358,404	48,062 310,342 358,404	

	GROUP			PANY
Note	2010	2009	2010	2009
	Rs. '000	Rs. '000	Rs. '000	Rs. '000
13.2	_	_	11,000	11,000
13.3	34,769	8,174	1,316	1,901
13.4	4,762,091	3,663,381	758,951	801,875
	4,796,860	3,671,555	771,267	814,776
	2,702,937	596,857	462,943	347,835
	2,093,923	3,074,698	308,324	466,941
	4,796,860	3,671,555	771,267	814,776
	3,671,555	3,003,101	814,776	1,176,872
	3,129,472	3,308,978	490,000	500,000
	38,163	-	-	-
	(2,042,330)	(2,640,524)	(533,509)	(862,096)
	4,796,860	3,671,555	771,267	814,776

		2010 Rs. '000	2009 Rs. '000	2010 Rs. '000	2009 Rs. '000
13.3	Finance Leases				
	Balance at Beginning of the Year	8,174	9,812	1,901	2,389
	Additions	36,062	2,675	-	-
	Repayments	(9,467)	(4,313)	(585)	(488)_
	Balance at End of the Year	34,769	8,174	1,316	1,901
13.4	Bank Borrowings				
	Asiri Surgical Hospital PLC	918,031	756,664	-	-
	Asiri Central Hospital PLC	741,568	779,842	-	-
	Asiri Diagnostic Services (Pvt) Ltd	19,269	-		
	Central Hospitals (Pvt) Ltd	2,083,300	1,325,000	-	-
	Asiri Hospital Matara (Pvt) Ltd	230,000	-	-	-
	Asiri Hospitals PLC	758,951	801,875	758,951	801,875
	Matara Medi House (Pvt) Ltd	10,972			-

4,762,091

GROUP

COMPANY

758,951

801,875

3,663,381

13.5	Security and Repayment Terms of Borrowing	Company	Lending Institution	Nature of Facility	2010 Rs. '000	2009 Rs. '000	Repayment Terms
	Security Concurrent Mortgage Over Land Marked Lot . L, Land Called Ambagahawatta together with the Fixed Machinery Bearing Assessment. No. 181, Kirula Road, Colombo 5.	Asiri Hospitals PLC	Bank of Ceylon	Long Term Loan 75 Mn	28,125	46,875	48 Monthly Installments
	Security Assignment of 101,186,330,Ordinary Shares of Asiri Surgical Hospital PLC held by Asiri Hospitals PLC on favour of DFCC Bank	Asiri Hospitals PLC	DFCC Bank	Long Term Loan 150 Mn	25,000	75,000	36 Monthly Installments
	Security Registered Primary Floating Mortgage Bond for Rs 200 MN Over the Leased Hold Commercial Property at Kirimandala Mawatha, Narahenpita, Colombo 5. (Asiri Surgical Hospital Premises).	Asiri Hospitals PLC	Hatton National Bank	Long Term Loan 200 Mn	163,326	200,000	60 Monthly Installments
	Security Secondary mortgage over property at No. 181, Kirula Road, Colombo 5.	Asiri Hospitals PLC	Commercial Bank	Long Term Loan 150 Mn	112,500	150,000	48 Monthly Installments
	Security Assignment of 134,915,107 Ordinary Shares of Asiri Surgical Hospital PLC held by Asiri Hospitals PLC in favour of DFCC Bank.	Asiri Hospitals PLC	DFCC Bank	Long Term Loan 200 Mn	140,000	180,000	36 Monthly Installments
	Security Assignment of 2,600,000 shares of Asiri Central Hospital PLC in favour of Hatton National Bank.	Asiri Hospitals PLC	Hatton National Bank	Short Term Loan 150 Mn	150,000	-	One off payment after 6 months
	Security Concurrent Mortgage Over Land Marked Lot . L, Land Called Ambagahawatta together with the Fixed Machinery Bearing Assessment. No. 181, Kirula Road, Colombo 5.	Asiri Hospitals PLC	Bank of Ceylon	Short Term Loan 60 Mn	40,000	-	One off payment after 6 months
	Security Secondary mortgage over property at No. 181, Kirula Road, Colombo 5.	Asiri Hospitals PLC	Commercial Bank	Short Term Loan 100 Mn	100,000	-	One off payment after 6 months

Figures in brackets indicate deductions Notes to the Financial Statements continued on Page 38

Balance at End of the Year

14 Non - Interest Bearing Loans and Borrowings Group

Payable to the Board of Investment of Sri Lanka

On Leasehold Land

2010 Amount Repayable Within 1 Year	2010 Amount Repayable Within 2-5 Years	2010 Amount Repayable After 5 Years	2010 Total	2009 Total
Rs.	Rs.	Rs.	Rs.	Rs.
4,072 1,041	16,288	38,345	58,705 1,041	62,777
5,113	16,288	38,345	59,746	64,859

14.1 Terms of Repayment - Board of Investment of Sri Lanka

- **14.1.1** An annual sum equivalent to 4% of the total market value of leasehold land (Rs.101,800,000/-) as at the date of the lease agreement, over a period of 25 years commencing from the financial year 2000/2001.
- 14.1.2 The lesser reserves the right to revise the annual lease rent every 05 years on the basis of an annual increase not greater than the Average Weighted Deposit Rate prevailing at the end of each year as determined by the Central Bank of Sri Lanka or 10% p.a, whichever is lower.

If the lesser exercises such right, at the end of 5 years and every 5 years thereafter at the maximum allowed rate of 10% the Company would have to incur a gross liability of Rs.113,100,004/- including future finance costs of Rs.8.245.104/-.

Due to the uncertainty of exercising such right, the Company has not accounted for future finance costs pertaining to the above lease which would amount to approximately Rs. 749,555/-for the current year.

All payments are subject to taxes prevailing at the time of payment.

14.1.3 An amount of Rs. 7,288,940/- is payable in seven equal annual installments on account of re-location fees commencing from the financial year 2004/2005.

15 Deferred Tax Liabilities

Balance at Beginning of the Year Provision / (Reversal) During the Year Balance at End of the Year

16 Retirement Benefit Obligations

Balance at Beginning of the Year Acquisition of Subsidiaries Charge/ (Reverse) for the Year Benefit Paid Balance at End of the Year

Messrs. Actuarial & Management Consultants (Pvt) Ltd Actuaries, carried out an actuarial Valuation of the defined benefit plan gratuity on 31 March 2010. Appropriate and compatible assumptions were used in determining the cost of retirement benefits. The principal assumptions used are as follows:

Principal Actuarial Assumption

The principal financial Assumptions underlying the valuation are as follows:

- Discount Rate 12% p.a.
- Salary Increases in 2010 12% p.a and 10% p.a. thereafter
- Staff Turnover Up to 50 years 10%
- The demographic assumption underlying the valuation are retirement age of 55 years

GRO	DUP	СОМ	PANY
2010 Rs. '000	2009 Rs. '000	2010 Rs. '000	2009 Rs. '000
115,087 (14,741) 100,346	129,894 (14,807) 115,087	114,126 (16,807) 97,319	129,122 (14,996) 114,126
78,887	69,761	46,171	39,235
2,295 43,381	15,661	27,549	10,041
(8,035) 116,528	(6,535) 78,887	(3,259) 70,461	(3,105) 46,171

NOTES TO THE FINANCIAL STATEMENTS

FOR THE YEAR ENDED MARCH 31, 2010

17 Trade and Other Payables

Trade Payables Accrued Expenses Other Payables

18 Income Tax Liabilities

Balance at Beginning of the year Acquisition from Subsidiary Companies Dividend Tax Payable Provision for Income Tax During the Year

Payments Made During the Year Balance at the End of the Year

19 Amounts Due to Related Parties

Asiri Surgical Hospital PLC Asiri Diagnostic Services (Pvt) Ltd Asiri Central Hospital PLC Kalubowila Centre Softlogic Communication (Pvt) Ltd

20 Dividends Ordinary Shares

1st Interim 7.5% (2009 - 7.5%) Final Nil (2009 - 7.5%)

21 Cash and Cash Equivalents

21.1 Favourable Cash and Cash Equivalents Balance
Cash & Bank Balances
Interest Bearing Short Term Deposit

21.2 Unfavourable Cash and Cash Equivalents Balance
Bank Overdrafts

Total Cash and Cash Equivalents for the Purposes of Cash Flow Statement

GRO	DUP	СОМ	PANY
2010	2009	2010	2009
Rs. '000	Rs. '000	Rs. '000	Rs. '000
160,061	150,373	49,033	40,280
83,718	57,632	9,297	9,717
163,389	59,392	22,344	27,025
407,168	267,397	80,674	77,022
6,641	1,702	(10,392)	613
5,391	1,334	5,391	1,334
136,265	50,876	104,785	16,840
148,297	53,912	99,784	18,787
(49,524)	(47,271)	(17,607)	(29,179)
98,773	6,641	82,177	(10,392)

Relationship

Subsidiary Subsidiary Subsidiary Joint Venture Major Shareholder

COM	COMPANT			
2010 Rs. '000	2009 Rs. '000			
40,559 7,910	- 8,561 471			
3,743 122 52,334	84 9,116			
COMPANY				
2010 Rs. '000	2009 Rs. '000			
(66,695)	(66,695)			

(66,695)

(66,695)

(133,390)

GRO	DUP	COMPANY			
2010 Rs. '000	2009 Rs. '000	2010 Rs. '000	2009 Rs. '000		
159,986 1	81,699 1	20,238	22,781 1		
159,987	81,700	20,239	22,782		
(658,420)	(611,624)	(509,378)	(404,734)		
(498,433)	(529,924)	(489,139)	(381,952)		

22 Acquisition of Subsidiaries

On 31st March 2010 Asiri Hospital Matara (Pvt) Ltd which is 100% owned subsidiary of Asiri Hospitals PLC acquired entire share capital of Matara Medi House (Pvt) Ltd.

Acquisition of Equity Acquisition of Cash and Cash Equivalents (Overdrafts) **Total cost of Acquisition**

Represented by: Fixed Assets

Inventories
Debtors
Creditors
Long Term Loans
Retiring Gratuity
Total

160,000 19,526 179,526 179,526 484,090 5,346 6,236 (24,453) (275,801) (2,295) 193,123

23	Other Income Dividend Income Interest Income Share of Profit from Kalubowila Centre Share of Profit from Ragama Centre Profit / (Loss) on Sale of Property, Plant and Equipment Rent Income Sundry Parking Fees Management Fees
24	Finance Cost Interest Expense on Overdrafts

24	Finance Cost Interest Expense on Overdrafts Interest Expense on Loans & Borrowings Payable to - Banks Debit Tax Interest Expense on Lease Interest Expense on Loans & Borrowings Payable to - Related Parties
	Total
25	Profit Before Taxation Stated after Charging / (Crediting) Directors' Fees Directors' Remuneration Audit Fees Staff Costs includes - Defined Benefit Plan Costs - Gratuity - Defined Contribution Plan Costs - EPF & ETF

GRO	DUP	COMPANY			
2010 Rs. '000	2009 Rs. '000	2010 Rs. '000	2009 Rs. '000		
_	_	37,251	64,319		
16,661	19,158	1,764	5,911		
17,558	15,447	17,558	15,446		
14,338	8,774	14,338	8,774		
34	2,848				
600	600	600	600		
3,686 5,574	3,074 4,327	640 1,674	484 1,626		
3,37 +	-,021	2,400	2,400		
58,451	54,228	76,225	99,560		
100 700	444.000	04.555	100.010		
100,783 393,590	144,933 464,147	84,555 111,364	120,240 108,117		
117	142	111,304	100,117		
1,088	864	298	_		
	418	-	418		
495,578	610,504	196,217	228,775		
12,791	4,134	3,451	3,277		
14,926	8,475	8,170	7,800		
1,868	760	385	360		
4 047 500	40.004	07.540	40.044		
1,317,593 51,671	12,361 36,169	27,549 30,011	10,041 27,829		
304,898	266,418	108,266	100,997		
1,037	1,037	-	-		
1,846	507	536	284		
3,150	3,799	1,314	1,840		

Figures in brackets indicate deductions
Notes to the Financial Statements continued on Page 41

Depreciation

Charity & Donations Legal Fees

Amortisation of Leasehold Property

NOTES TO THE FINANCIAL STATEMENTS

FOR THE YEAR ENDED MARCH 31, 2010

26.1 Reconciliation Between Current Tax Expense and the Product of Accounting Profit

Profit Before Taxation Expenses Disallowed for Tax Expenses Allowed for Tax Income Not Liable for Tax Exempt Losses

Adjusted Business Profit / (Loss)

Income Tax Provision for the Year - Taxable Income @ 35% Income Tax @ 2% Tax on Inter - Company Dividends SRL Deferred Tax Over / (Under) Provision Income Tax for the Year

GRO	OUP	cc	COMPANY			
2010 Rs. '000	2009 Rs. '000	2010 Rs. '000		2009 Rs. '000		
122,610	38,377	87,97	3	1,843		
440,325 144,428 (78,325) (292,470) 61,741 275,699	236,507 81,930 131,414 (126,985) (189,392) 133,474	272,44: 144,42: (84,660: (37,251:	3)) -	134,794 129,787 (120,985) (64,319) - - 79,277		
121,156 13,561 1,085 1,549 (14,741)	12,404 46,716 1,232 467 (14,996) (7,446)	103,23 1,54 (16,807	7 - - 3)	27,747 - 416 (14,996) (11,324)		
122,610	38,377	87,97	5	1,843		

Asiri Hospitals PLC, Asiri Diagnostic Services (Pvt) Ltd and Central Hospital (Pvt) Ltd are liable for income tax at the rate of 35 %.

26.2 Asiri Surgical Hospital PLC

Pursuant to the agreement dated 1st June 2000 entered into with the Board of Investment under section 17 of the Board of Investment Law the Company is exempt from the business of operating a two tier hospital and providing healthcare services, for a period of 10 years commencing from 31st March 2004. This exemption expires on 31st March 2014.

Asiri Hospital Matara (Pvt) Ltd

Profits of the subsidiary company, Asiri Hospital Matara (Pvt) Ltd, pursuant to the agreement dated May 25, 2007 entered in to with the Board of Investment under section 17 (2) of the Board of Investment Law No. 4 of 1978 the Asiri Hospital Matara (Pvt) Ltd is exempt from the business of providing health care services, for a period of 8 years.

Asiri Central Hospitals PLC

The Company was exempted from income tax on operating profit for 7 years commencing from the year in which it makes a taxable profit from any year of assessment not later than 5 years reckoned from the date of commencement of commercial operations, whichever is earlier. Immediately following the aforementioned tax exemption period, the company can opt for a concessionary tax period of a further 15 years at a rate of 2% on its turnover which is deemed to be the profit and income of the company. the company commenced its commercial operations on August 1994 and continuously incurred losses up to the year of assessment 2000/2001. Pursuant to the agreement dated September 8, 1992, entered in to by the company under the Greater Colombo Economic

Commission law No 4 of 1978 and as per the Board of Investment letter dated August 30, 1999, tax exemption period of the enterprise commenced from the year of assessment 1999 / 2000 and ended in the year of assessment 2005 / 2006 subject to the fulfillment of all conditions stipulated in clause 10 (vii) of the Board of Investment Agreement.

Subsequent to the expiration of aforesaid tax exemption period, the company opted for the concessionary tax period of 15 years at the rate of 2% on its turnover. The interest income earned and other operating income have been taxed at 35% (2009 - 35%)

26.3 Deferred Taxation

The provisions of the Deferred Tax is not applicable to Asiri Surgical Hospital PLC and Asiri Hospital Matara (Pvt) Ltd as per the above stated agreements signed with the BOI, there are no temporary differences as at the Balance Sheet date. As such requirement of provisioning of Deferred Tax does not arise

27. Basic Earnings Per Share

Basic Earnings Per Share is calculated by dividing the net profit for the year attributable to ordinary shareholders by the weighted average number of ordinary shares outstanding during the year. The weighted average number of ordinary shares outstanding during the year and the previous year are adjusted for events that have changed the number of ordinary shares outstanding, without a corresponding change in the resources such as a bonus issue.

The following reflects the income and share data used in the Basic Earnings Per Share computations.

Net Profit / (Loss) for the Period Net Profit Attributable to Ordinary Shareholders for Basic Earnings Per Share

Number of Ordinary Shares used as the Denominator

Weighted Average Number of Ordinary Shares in issue applicable to Basic Earnings Per Share

GRO	DUP	COMPANY			
2010 Rs. '000 184,876	2009 Rs. '000 77,745	2010 Rs. '000 184,465	2009 Rs. '000 132,951		
184,876	77,745	184,465	132,951		
2010 Number 889,263	2009 Number 889,263	2010 Number 889,263	2009 Number 889,263		

28 Commitments and Contingencies

28.1 Capital Expenditure Commitments

There were no material commitments outstanding as at 31 March 2010 for future Capital Expenditure. Please refer Post Balance Sheet Events for further details.

28.2 Contingencies

28.2.1 Asiri Hospitals PLC has signed Corporate Guarantee Bonds with the following banks securing the bank facilities obtained by Asiri Surgical Hospital PLC

Hongkong & Shanghai Banking Corporation Ltd	١.
Commercial Bank PLC	
Hatton National Bank PLC	
Nations Trust Bank PLC	
Pan Asia Banking Corporation PLC	
Seylan Bank PLC	

The Directors of the Company have signed Corporate Guarantee Bonds with the following banks securing the bank facilities obtained by Central Hospital (Pvt) Ltd

Hatton National Bank PLC

COM	PANY
2010 Rs. '000	2009 Rs. '000
285 300 150 - 100 10 845	580 100 36 - 10 726
2010 Rs. Mn. 500	2009 Rs. Mn.

28.2.2 Asiri Surgical Hospital PLC has signed Corporate Guarantee Bonds to the value of Rs. 825 Mn in assisting the company for its Borrowings.

29 Assets Pledge

Concurrent Mortgage bond over Land & Building for overdraft facility of Rs. 100Mn from Commercial Bank and overdraft facility of Rs. 30Mn & Term Loan of Rs. 60 Mn obtained from Bank of Ceylon Ltd. Further secondary mortgage bond has been excuted for a Term Loan of Rs. 150 Mn & short term loan of Rs. 100Mn obtained from Commercial Bank Ltd. Ordinary Shares of Asiri Surgical Hospital (134,915,107) mortgaged to DFCC Bank Ltd for Loan of Rs. 150 Mn, Rs. 200Mn and for a term loan of Rs. 200 Mn obtained by Asiri Surgical Hospital PLC. Assignment of 2,600,000 Shares of Asiri Central Hospital PLC in favour of Hatton National Bank.

No Assets have been pledged as security for liabilities other than the assets stated in Note 13.5 to these Financial Statements.

a) Key Management Personnel Compensation

Short -Term Employee Benefits

Director Fees Director Remunerations

Figures in brackets indicate deductions Notes to the Financial Statements continued on Page 43

30 Events Occurring after the Balance Sheet Date

There have been no material events occurring after the Balance Sheet date that require adjustments to or disclosure in the financial statements

31 Related Party Disclosure

Details of significant related party disclosures are as follows;

31.1 Transactions with Key Management Personnel

The key management personnel of the Company are the members of its Board of Directors and that of its parent.

March 31, 2010	March 31, 2009
12,791 14,926	4,134 8,475

31.2 Transactions with Other Related Entities / Parties

Other Related Companies includes Companies of which the parent companies or key management personnel of the Company, their close family members have significant influence and has the control over such Companies.

Companies.				
Name of Company	Name of Directors'	Particulars of Transaction	Amounts (Paid) /Received (Rs.)	Outstanding Balance
Asiri Surgical Hospital PLC	Note 1	Temporary Finance Granted Settlement of Temporary Finance Reimbursement of Expenses Net Income Collected Payments Made By AHL Sale/(purchase) of Goods/Services	104,300 (172,706) (2,651) (15,986) (2,101) (11,234)	40,559
Asiri Diagnostics Services (Pvt) Ltd	Note 2	Temporary Finance obtained Payments Made By AHL Reimbursement of Expenses Sale of Goods/Services Staff Related Expenses	(7,500) 10,956 (12,287) 9,312 66	7,910
Asiri Central Hospital PLC	Note 3	Temporary Finance Granted Settlement of Temporary Finance Payments Made By AHL Reimbursement of Expenses Net Income Collected Sale of Goods/Services Staff Related (Income)/Expenses Discounts given to AHL Shareholders	10,000 (10,000) 383 (326) (365) 249 (178) (186)	8,563
Central Hospital (Pvt) Ltd	Note 4	Temporary Finance Granted Settlement of Temporary Finance Payments Made By AHL Acquisition of Shares	150,000 (59,179) 179,633 (270,454)	-
Asiri Hospital Matara (Pvt) Ltd	Note 5	Temporary Finance Granted Settlement of Temporary Finance Payments Made By AHL Reimbursement of Expenses Sale of Goods/Services Acquisition of Shares Staff Related (Income)/Expenses	160,000 (5,350) 245 (287) 5,398 (160,000) 77	80,375
Softlogic Holdings Ltd & Subsidiaries	Note 6	Purchase of Computers & Accessories Software Development Charges Purchase of Mobile	3,079 1,739 5	-
Uniwalkers Ltd	Note 6	Purchase of Electronic Items	1,314	(80)
Udayagiri Stores	Mr H N Jayasinghe	Food Supplies	5,648	(490)
D. Samsons & Sons (Pvt) Ltd	Dr. D.S. Rajapaksa	Shoes	317	(8)
Mount Spring Water (Pvt) Ltd	Dr. D.S. Rajapaksa	Drinking Water	1,166	(119)

Transactions with Other Related Entities / Parties Contd...

- Note 1: Messrs. A. K. Pathirage, Dr. D. S. Rajapaksa, S. D. Nimalasuria, Dr. S. Selliah, Dr. K. M. P. Karunarathne, D. Wimalasundera, G. L. H. Premarathna, C. D. Weerasinghe, S. A. B. Rajapaksa
- Note 2: Messrs. A. K. Pathirage, P. P. Subasinghe, Dr. K. M. P. Karunarathne, D. Wimalasundera, Dr. A. M. B. Beligaswatte
- Note 3: Messrs. A. K. Pathirage, Dr. D. S. Rajapaksa, S. D. Nimalasuria, Dr. S. Selliah, Dr. K. M. P. Karunarathne, D. Wimalasundera, C. D. Weerasinghe, S. A. B. Rajapaksa, G. L. H. Premarathna
- Note 4: Messrs. A. K. Pathirage, Dr. D. S. Rajapaksa, S. D. Nimalasuria, Dr. S. Selliah, Dr. K. M. P. Karunarathne, D. Wimalasundera, S. A. B. Rajapaksa, G. L. H. Premarathna, A. Gunawardene, K. Balendra, I. Hettiarachahi
- Note 5: Messrs. A. K. Pathirage, Dr. D. S. Rajapaksa, Dr. S. Selliah, Dr. K. M. P. Karunarathne, D. Wimalasundera
- Note 6: Messrs. A. K. Pathirage, S. A. Rajapaksa, G. L. H. Premarathna

31.3 The shareholders of the Company are eligible for 50% discount on the hospital bills excluding the charges for drugs, medical consumables, professional fees and blood charges up to a limit of 12.5% per annum, of the nominal value of the shares held for a minimum period of three months. Discounts are also given on investigation on out patients such as Laboratory, MRI, X-Ray, ECG, Ultrasound Scanning and others provided by the Company.

This facility is extended to the shareholder and three nominees, subject to the above limit.

SHAREHOLDERS INFORMATION

The ordinary shares of the Company are listed in the Colombo Stock Exchange of Sri Lanka. The Audited Financial Statements of the Company for the year ended March 31, 2010 and copies of this annual report have been submitted to The Colombo Stock Exchange.

Distribution of Shareholders

		31st March 2010)	31st March 2009		9
Shareholdings	No of Shareholders	Total Holding	Total Holding %	No of Shareholders	Total Holding	Total Holding %
1 to 1,000 shares	1,558	760,230	0.09	2,397	7,214,260	0.81
1,001 to 10,000 shares	2,180	9,786,170	1.10	1,230	42,459,320	4.77
10,001 to 100,000 shares	1,309	44,575,340	5.01	312	79,519,600	8.94
100,001 to 1,000,000 shares	308	80,032,350	9.00	43	131,730,200	14.81
Over 1,000,001shares	55_	754,108,960	84.80	11	628,339,670	70.66_
Total	5,410	889,263,050	100.00	3,993	889,263,050	100.00
Composition of Shareholders						
Individual	5,258	288,770,450	32.47	3,876	296,496,730	33.34
Institutional	152	600,492,600	67.53	117	592,766,320	66.66
Total	5,410	889,263,050	100.00	3,993	889,263,050	100.00
Resident	5,372	885,306,870	99.56	3,962	885,394,290	99.56
Non-Resident	38_	3,956,180	0.44_	31	3,868,760_	0.44_
	5,410	889,263,050	100.00	3,993	889,263,050	100.00
Non-Resident	<u>38</u> <u>5,410</u>					

	As at	%	As at	%
	31st March 2010		31st March 2009	
Softlogic Holdings (Pvt.) Ltd	180,969,200	20.35	180,969,200	20.35
Sri Lanka Insurance Croporation Ltd-Life Fund	138,634,530	15.59	137,625,530	15.48
Sri Lanka Insurance Croporation Ltd-General Fund	95,253,970	10.71	102,032,170	11.47
Waldock Mackenzie Ltd/ Jacy Trust	81,027,800	9.11	74,252,800	8.35
Mr. Tissa Weerasinghe	60,750,000	6.83	60,750,000	6.83
Softlogic International (Pvt) Ltd	26,140,890	2.94	26,140,890	2.94
DSI Samson Group (Pvt) Ltd	20,647,160	2.32	20,647,160	2.32
Softlogic Trading (Pvt.) Ltd	19,233,030	2.16	19,233,030	2.16
Mr. P. P. Subasinghe	11,594,280	1.30	11,594,280	1.30
Mr. C. D. Weerasinghe	9,375,000	1.05	9,375,000	1.05
Mrs. D. Wimalasundera	8,770,090	0.99	8,770,090	0.99
Mr. H. N. Jayasinghe	-	-	6,912,810	0.78
Mr. H. B. Jayasekera	6,869,410	0.77	6,869,410	0.77
Mr. S. C. Wimalasundera	6,308,180	0.71	6,308,180	0.71
Mr. A. H. Weerasuriya	5,704,120	0.64	5,704,120	0.64
Ms. T. T. Weerasinghe	5,625,000	0.63	5,625,000	0.63
Dr. K. M. P. Karunaratne	5,201,850	0.58	5,329,270	0.60
Mr. D. M. Rajapakshe	5,034,370	0.57	5,034,370	0.57
Timex Garments	3,578,900	0.40	3,578,900	0.40
Distilleries Company of Sri Lanka Ltd	3,432,370	0.39	3,541,870	0.40
Dr. L. D. A. C. Luvis	3,541,720	0.40	3,541,720	0.40
Dr. W. M. S.Gunawardena	3,375,000	0.38	-	-
Ms. H. K. Weerasinghe	3,000,000	0.34		
	704,066,870	79.17	703,835,800	79.14
Shares held by the balance shareholdings	185,196,180_	20.83	185,427,250	20.86_
Total Issue Shares	889,263,050	100.00	889,263,050	100.00

Share Trading	2009/10	2009/10	2008/09
Market Price (Rs)	After Sub Division	Before Sub Division	
Highest (14/12/2009) / (03/12/2009)	11.75	106.75	56.00
Lowest (30/12/2009) / (01/04/2009)	10.25	55.00	47.00
As at year end (31/03/2010) / (04/12/2009)	10.25	105.00	55.00
No of Trades	1,757	2,447	1,643
No of Shares Traded	5,436,500	2,735,400	2,345,070
Value of the Shares Traded (Rs)	58,936,150	229,993,825	127,621,725
Earning per Share	0.21		0.09
Divdends per Share	0.75		0.15
Net Assets per Share	5.86		3.69

SIX YEAR SUMMARY FOR THE YEAR ENDED MARCH 31, 2010

YEAR ENDED 31 ST MARCH	2010	2009	2008	2007	2006	2005
	Rs. '000	Rs. '000	Rs. '000	Rs. '000	Rs. '000	Rs. '000
Revenue	3,889,031	3,338,907	2,544,626	1,706,835	1,291,754	1,073,373
Cost of Sales	(2,125,716)	(1,809,725)	(1,359,039)	(898,737)	(716,806)	(596,823)
Gross Operating Profit	1,763,315	1,529,182	1,185,587	808,098	574,948	476,550
Other Income Administration and Distribution Expenses	58,451 (885,862)	54,228 (736,399)	31,837 (566,252)	17,220 (360,012)	3,107 (290,972)	169,007 (246,242)
Profit before Interest	935,904	847,011	651,172	465,306	287,083	399,315
Finance Expenses	(495,578)	(610,504)	(455,876)	(77,731)	(43,857)	(58,100)
Profit before Tax Income Tax	440,326 (122,610)	236,507 (38,377)	195,296 (56,477)	387,575 (74,842)	243,226 (33,127)	341,215 (33,457)
Profit after Tax	317,716	198,130	138,819	312,733	210,099	307,758
Minority Interest	(132,840)	(120,385)	(81,294)	(128,471)	(85,131)	(50,127)
Profit after Minority Interest & Tax	184,876	77,745	57,525	184,262	124,968	257,631
Property, Plant & Equipment Intangible Assets	10,593,782 198,783	7,283,573 199,684	5,284,517 184,660	2,216,331	2,077,348	1,792,944
Investments Interest Free Loans	558 12,333	362 13,333	1,185 14,334	1,232	994	428
Inventories Trade Debtors Other Current Assets Cash and Bank balance	243,629 139,480 198,338 159,987	207,152 102,613 328,055 81,700	175,952 105,183 454,616 970,411	119,756 49,461 109,950 20,142	101,034 26,999 84,143 7,108	76,812 40,486 72,071 3,872
Total Assets	11,546,890	8,216,472	7,190,858	2,516,872	2,297,626	1,986,613
10141 / 60010	= 11,010,000	=======================================	= 1,100,000			
Stated Capital Share Application	1,636,244	1,636,244	711,410 924,834	711,410 -	663,984	663,983
Reserves Accumulated Profits	358,404 635,696	358,404 371,758	48,062 427,403	48,062 441,020	95,489 363,469	95,489 321,539
Minority Interest	2,577,738	912,164	578,015	396,704	335,965	297,266
Shareholders' Funds	5,208,082	3,278,570	2,689,724	1,597,196	1,458,907	1,378,277
Non Interest Bearing Long Term Liabilities Interest Bearing Long Term Liabilities Deferred Tax Deferred Liabilities Other Payables - Non Current	54,633 2,093,923 100,346 116,528 69,519	59,746 3,074,698 115,087 78,887 98,626	64,249 2,232,359 129,894 69,761 62,296	69,565 143,691 124,805 37,038	75,086 97,874 112,542 26,241	83,253 172,890 117,264 21,973
Trade Creditors Other Payables Non Interest Bearing Loans and Borrowings Interest Bearing Borrowings & Bank Overdraft	407,168 130,222 5,113 3,361,356	267,397 29,867 5,113 1,208,481	221,667 6,519 5,317 1,709,072	92,388 33,029 5,317 413,844	64,546 18,424 7,196 436,810	47,890 2,261 7,173 155,632
	11,546,890	8,216,472	7,190,858	2,516,872	2,297,626	1,986,613
Earnings per Share Net Assets per Share Gearing ratio Interest Cover	0.21 5.86 51% 0.9	0.09 3.69 57% 0.4	0.08 3.78 59% 0.4	0.26 2.25 26% 6.0	0.18 2.05 27% 6.5	0.36 1.94 19% 6.9

Figures in brackets indicate deductions

FORM OF PROXY

2) Instructions as to completion are noted on the reverse thereof.

I/	We	of	being a member/ memb	ers of ASIRI HO	OSPITALS PLC,		
do hereby appoint ofor failing *him/her							
Dr. Mr Dr. Mr Mr Mr Mr Mr	D. S. Rajapaksa S. Selliah A. K. Pathirage K. M. P. Karunaratne S. D. Wimalasundera S. S. D. Nimalasuria P. P. Subasinghe C. D. Weerasinghe G. L. H. Premaratne S. A. B. Rajapaksa T. M. Wijesinghe	of Colombo or failing hi of Colombo or failing he of Colombo or failing he of Colombo or failing hi of Colombo	m m m er er m m m				
CC	as *my/our Proxy to represent *me/us and to speak and vote for *me/us on *my/our behalf at the 30TH ANNUAL GENERAL MEETING OF THE COMPANY to be held at Hotel Janaki, Fife Road, Colombo 05 at 12.30 p.m. on Thursday the 30th day of September 2010 and at an adjournment thereof, and at every poll which may be taken in consequence thereof.						
				FOR	AGAINST		
1)			irectors, Statements of Accounts and the rch 2010 together with the Report of the				
2)	To approve the interim dividend of the year ended 31st March 2010.	Rs. 0/75 per share paid on	17th August 2009 as the final dividend for				
3)	To re-elect Dr. D. S. Rajapaksa v Association, as a Director of the Co		terms of Article 24(6) of the Articles of				
4)	To re-elect Mr. P. P. Subasinghe Association, as a Director of the Co		terms of Article 24(6) of the Articles of				
5)	To re-elect Mrs. S. D. Nimalasuria Association, as a Director of the Co		n terms of Article 24(6) of the Articles of				
6)	To re-elect Mr. T. M. Wijesinghe, w Director of the Company.	ho retires in terms of Article	e 24(2) of the Articles of Association, as a				
7)	To re-appoint retiring Auditors Mess remuneration.	srs Amarasekera & Compa	ny and to authorize the Directors to fix their				
8)	Special Business I. To authorize the Directors to deter	rmine and make donations.					
Signed thisday of							
*Signature/s							
Note: 1) *Please delete the inappropriate words.							

INSTRUCTION AS TO COMPLETION

- Kindly perfect the Form of Proxy after filling in legibly your full name and address and sign in the space provided. Please fill in the date of signature.
- 2. A Member entitled to attend and vote at the Meeting is entitled to appoint a Proxy who need not be a member, to attend and vote instead of him. Please indicate with an "X" in the boxes provided how your Proxy is to vote on each resolution. If no indication is given, the Proxy in his discretion will vote as he thinks fit.
- In the case of a Corporate Member, the Form of Proxy must be completed under its Common Seal, which should be affixed in the manner prescribed by the Articles of Association.
- If the Form of Proxy is signed by an Attorney, the relevant Power of Attorney should also accompany the completed Form of Proxy, in the manner prescribed by the Articles of Association.
- The completed Form of Proxy should be deposited at the Registered Office of the Company, No. 181, Kirula Road, Colombo 05, not less than forty eight (48) hours before the appointed time for the Meeting.

NOTICE OF MEETING

NOTICE IS HEREBY GIVEN that the 30th Annual General Meeting of Asiri Hospitals PLC will be held at Hotel Janaki, Fife Road, Colombo 05 on Thursday the 30th day of September 2010 at 12.30 p.m. for the following purposes:

- To receive and consider the Annual Report of the Board of Directors, Statements of Accounts and the Balance Sheet of the Company for the year ended 31st March 2010 together with the Report of the Auditors thereon.
- To ratify the Interim Dividend of Rs. 0/75 per share paid on 17th August 2009 as the Final Dividend for the year ended 31st March 2010.
- To re-elect Dr. D. S. Rajapaksa who retires by rotation in terms of Article 24(6) of the Articles of Association, as a Director of the Company.
- To re-elect Mr. P. P. Subasinghe who retires by rotation in terms of Article 24(6) of the Articles of Association, as a Director of the Company.
- To re-elect Mrs. S. D. Nimalasuria who retires by rotation in terms of Article 24(6) of the Articles of Association, as a Director of the Company.
- To re-elect Mr. T. M.Wijesinghe who retires in terms of Article 24(2) of the Articles of Association, as a Director of the Company.

- To re-appoint Messrs Amarasekera & Company as Auditors of the Company for the ensuing year and to authorize the Directors to fix their remuneration.
- 8) Special Business
 - I. To authorize the Directors to determine and make donations.

By Order of the Board Secretaries & Registrars (Pvt) Ltd

(Sgd.) Secretaries

Colombo 25th August 2010

Note:

A member entitled to attend and vote at the Meeting is entitled to appoint a Proxy who need not be a member, to attend instead of him/her.

A form of Proxy is enclosed in this Report.

The completed form of Proxy should be deposited at the Registered Office of the Company, No. 181, Kirula Road, Colombo 05, not less than 48 hours before the time for holding the Meeting.

NOTES

